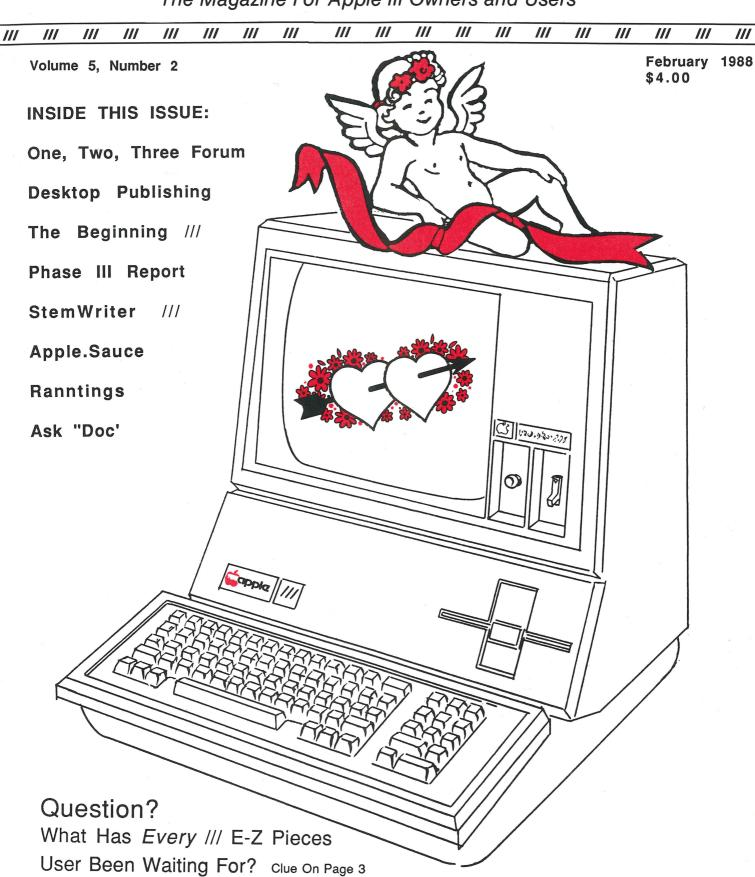
# ON THREE®

The Magazine For Apple III Owners and Users



## Who needs

# Selector ///?

You do, if you want a state-of-the-art program switcher that will make instantly available to you, with out rebooting, a wide range of applications programs that are stored on your hard disk or high capacity floppy (such as UniDisk). Programs such as those listed to the right\* and more! When you start up your system just boot Selector /// and that's it for the day! No more frustration looking through stacks of floppies or searching through sub-directories! And best of all Selector /// is now on sale so you will not only save time and aggravation, you can save some cool cash too!

SELECTOR /// WON'T COST YOU AN ARM AND A LEG! IT'S ON SALE! SAVE \$20 off our regular low price of \$99

Now only \$79 plus \$7 s/h

\*If one of your programs does not appear on this list, it will, more than likely, work under Selector ///. The Selector /// utility will not work with the copy-protected Word Juggler program. Additionally, the Selector allows the copy-protected programs shown to the right (followed by astericks) to be placed on your hard disk, but requires that the 'key' or boot disk for those programs be placed in the built-in drive before starting that particular program. Selector /// is not copy-protected.



Access /// Access 3270 Advanced VisaCalc Apple II Emulation AppleFile /// Apple Speller /// Apple /// Pascal AppleWriter /// Backup /// BPI **Business Basic Business Graphics** Cobol Draw On /// Communications Manager Desktop Manager EasyTerm Graphics Manager Graph'n'Calc Haba Merge Keystroke Data Base\* Keystroke Report Generator\* Lazarus /// Macro Manager Multiplan Nexus PFS: File\* PFS: Report\* Quick File /// Script /// Senior Analyst /// /// E-Z Pieces VisaCalc ///

\*Indicates boot disk

required in internal drive

Offer good through Feb. 29, 1989 \*Selector /// requires an Apple /// computer with at least 256k of memory.

Publisher:

Bob Consorti

Controller:

Joseph Consorti

Editor:

Paula Sheppard

Logistics:

Janet Consorti

Research/Development:

Tim Harrington

Service Manager:

Dave Christenson

Sales Representative

Daniel Ybanez

Customer Service:

Lvnne Miller

Design Consultant:

Cathy Consorti

Lithography

Diamond Litho

ON THREE—The Reference Source for the Apple ///is published monthly by ON THREE, 4478 Market Street, Suite 701, Ventura, CA 93003 (P.O. Box 3825, Ventura, CA 93006). ISSN# 0889-6429 For a copy of author guidelines, send a stamped, self-addressed envelope to the above address. Current page rate is \$25 per printed page.

Return postage must accompany all submitted manuscripts, diskettes and drawings if they are to be returned. All manuscripts longer than 500 words or program listings longer than one-half page must be accompanied by a diskette to be considered. No responsibility can be assumed for unsolicited materials. All letters received by *ON THREE* unless specifically marked to the contrary will be considered as unconditionally assigned for publication and are subject to *ON THREE*'s right to edit and comment editorially. Your full address will be published *only* when specifically requested.

Subscription information:

U.S.: \$40 for 12 issues. First Class service, \$12 additional.

Foreign subscription information:

Canada, Mexico, APO, FPO: \$20 additional, \$60 total.

S. America, Europe: \$44 additional, \$84 total. Pac. Islands, Asia, Australia, Mid-East: \$44 additional, \$84 total.

Back issues:

Available for \$5 each. Please indicate issues desired.

Postage for ON THREE products:

U.S.: listed on enclosed product price sheet. Canada and Mexico: double listed U.S. price. Outside North America: four times the listed

All funds must be remitted in U.S. dollars drawn on a U.S. bank or funds in your native currency at the current exchange rate drawn on a bank in your country. Group purchases must have one common mailing address. Please contact ON THREE at the above address for information on current volume pricing and terms.

ON THREE is a registered trademark of ON THREE, Inc. Apple, Apple II, Apple IIgs, Apple II/, Apple IIpus, Applesoft, Apple Business Basic, Disk J[, Disk JII, UniDisk, Lisa, LisaDraw, Macintosh, MacPaint, MacWrite and ProFile are registered trademarks of Apple Computer, Inc. Micro-Sci and Gameport /// are registered trademarks of Standum Controls, Inc. Selector /// is a registered trademark of Sabre Software, Inc. ON THREE O'Clock, Lazarus ///, Draw ON ///, Desktop Manager and ONTIME are registered trademarks of ON THREE, Inc.

Opinions expressed in this magazine are those of individual authors and staff and not necessarily those of *ON THREE*.

Copyright (c) 1987 by ON THREE. (SSN 0889-6429) All rights reserved.



/// /// /// Table of Contents /// /// /// ///

Volume 5, No. 2

February 1988

13

23

25

### **FEATURES**

The Beginning ///
Richard and Lavona Rann
Do you know what a modem is? What is BPS? If
these terms are new to you,
you shouldn't miss this
exciting communications
article!

Desktop Publishing ///
John Lomartire
Finally, there is away to
make multiple columns
with AppleWriter///. Try it!

StemWriter ///
Steven Brineaux
A full report on the new word processing program
ON THREE has been marketing recently. Steve says this is definitely a

Keeping Fit While Computing
David Greenberg

WYSIWYG program.

Phase III Report
Richard and Lavona Rann
A final report on the
October Phase III conference.

## Important Announcement! See Page 3


DEPARTMENTS							
Apple.Sauce Paula Sheppard	3	One, Two, /// Forum	21				
ON THREE Price List	16	Ask 'Doc'	27				
Ranntings Richard and Lavona Rann	19	De Classifieds	30				
Apple User Groups	20	Call Three: Hot Line	32				

### ON THE COVER:

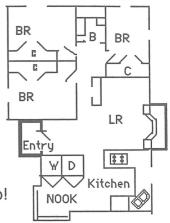
This months cover entitled "We love the Apple ///" by Cathy Consorti, aptly describes ON THREE's total commitment to presenting you with only the most inovative new software, hardware, support and service for the beloved and trusty Apple ///.

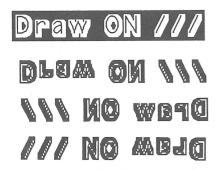
## You Can Do It All With Draw ON ///

The Amazing Graphics Tool That Turns Your /// Into A Graphics Art Studio!

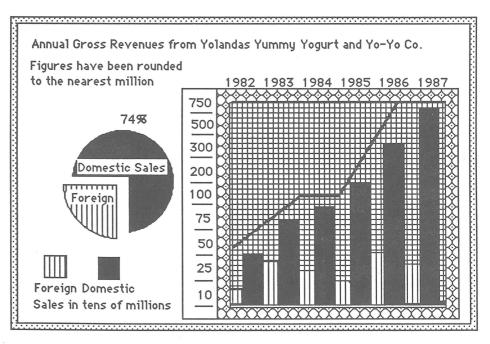


Brighten Up Dull Graphs! Zoom-in for Detailed Work Print in Color or Black and White! Create Pie. Bar or Scatter Charts! Cut and Paste! Do Superior Graphics! Make Drawings! 'Paint' a Masterpiece! Prepare Slides and Tables for Presentation! Do Circuit Layout, Drafting and Flowcharting! Add Borders, Textures and Different Typefaces! Design Your Own Letterheads and Business Cards! Expand, Shrink, Rotate or Invert Objects You Pick Up!









Transform your Apple /// into a combination drafting table, easel and sketch pad with Draw ON ///, the powerful and versatile graphics tool designed exclusively for the Apple /// and Apple ///+ computers. Draw ON works in all of the Apple ///'s color and black and white modes and brings the power of MacPaint to your ///. Simple to follow menus, self help screens, rubber banding of lines, adjustable grids and a top quality, easy to understand, lay flat, tutorial manual, helps you to learn Draw ON /// in less than an hour. You will be able to start doing useful, productive work and beautiful graphics on your Apple /// in no time at all! Draw ON /// requirements: An Apple /// or ///+ computer with at least 256K of memory Optional Equipment: Apple //e Mouse or Joystick. Draw ON may be installed under Selector /// or Catalyst. Print out to any of the following printers: Apple DMP, C. lotoh, ProWriter, ImageWriter, and all Epson printers (MX, FX and RX). The following printers require a Pkaso or Pkaso/U Interface Card: Centronics, OkiData, IDS Prism and IDS Color Prism, NEC and almost all others. A Graphics Tablet version is also available for \$50 additional. Draw ON /// is not copy protected. Draw ON /// is priced at \$179 + \$5 s/h

To enjoy Draw ON /// to the fullest you should work with the Apple //e Mouse\*

\$160 + \$5 s/h

Special! Save 50% Purchase the Apple //e Mouse at regular price and we'll give you Draw ON /// for \$89.50 The Draw ON ///-Apple //e Mouse Combo is priced at: Only \$249.50 + \$7 s/h

\*The Apple //e mouse requires one slot

# Apple.Sauce

by Paula Sheppard

What's in store?

More variety? This month, the Ranns are back with their second Beginning /// column to give everyone who wants to read along a chance to understand telecommunications a bit better. ON THREE has featured telecommunications articles in the past, but this article is the first in a series designed to break down the telecommunications jargon in plain English.

The Ranns will give beginners and those who have never been introduced to the telecommunicatons field, insight on the differences between the various modem speeds and which one is best for each individuals needs.

Moving right along, Steven Brineaux, a new face to this magazine, but well known in the /// telecommunications world, will share his expertise on word processing by reviewing the latest word processing program for the /// in America. Originally written by an Australian company, StemSoft, StemWriter has become an overnight sucsess wih ON THREE customers. Steve examines the feaures of the program in this issue. Next month he will review the documentation and product support and give us his overall opinion.

The Ranns have introduced a new term to the /// world. Let's try to call ourselves - monomaniacal missionaries for a change of pace. Read about this term in the ever-popular Ranntings column this month. The term was coined by Don Williams, who you'll read about in the interesting Phase III report.

Yes, the article on the Phase III report is actually being printed this month. Thanks once again goes to *ON THREE* authors, Richard and Lavona Rann. Although the article is actually appearing in the magazine four months after the conference took place, ///'ers will still be able to capture the thrill, excitement and overall atmosphere in which everything took place. The Ranns have provided some answers about the /// world's future, based on what took place at the conference. All ///'ers should read through this article at least once!

I've been saving introducing one of the best articles this issue for last! *Desktop Publishing ///* is written by John Lomartire. It is always pleasant to have someone like John to share his expertise. I know I was thrilled to read through his step by step

instructions on how to do multiple columns with AppleWriter and I'm sure others, such as user groups, will be interested in reading about the mighty /// being used for multiple columns! It will work great for any newsletter or just a change of pace in the letter-writing routine.

#### Au revoir

It seems as though it was just yesterday that I took the editor position at *ONTHREE* magazine - a company with a computer I had never heard of. I have learned so much about the /// since then through a very helpful staff. Mainly, Tim Harrington and Terry McNeese were there to help me through the struggling days in the beginning. Thanks to Bob Consorti, Tim and Terry, I was able to make it through the tough questions asked by readers each month. Certainly, their expertise is still valued!

Now it is time for me to move on to new horizons. To start with, as you are reading this magazine, I am 1,200 miles away from sunny Southern California. I have moved back to Wyoming. Also at this time, *ON THREE* has a new editor and the magazine will start to take on a new shape with a new face. I have enjoyed each and every letter I have received from Apple /// rs, along with the phone calls and I rank the authors in a class of their own. The authors keep this magazine going and alive. An extended thank you goes to them. Au revoir, to our French readers and goodbye to all others.

-///-///-

### **Important Announcement!**

This is the one you have all been waiting for! ON THREE is happy to present....

The long awaited Spelling Checker for /// E-Z Pieces!
Ready at last!
See Page 22 for details

ON THREE February, 1988 3

## BE ON GUARD!

## Protect your Apple ///

From the ravages of dust, dirt and static electricity which are the most common causes of computer failure, with our custom made heavy vinyl dust covers that come in two styles. One is for the Apple /// computer with monitor and is priced at just \$11.95. The second is designed for the Apple /// with monitor and profile and is priced at only \$12.95

We also have a cover for the Apple IIGS priced at \$9.95.

Please add \$2 per cover for s/h.



# **Graphics Manager™is now available**

for \$39.95 plus \$3 s/h.

If you've been holding out for a lower price on the Graphics Manager for the ///, here it is! Take advantage now. The complete graphics utility for the Apple /// interfaces to Draw ON ///™ and all graphic programs and allows printing enlarged or reduced portions of the graphics screen, normal or inverted, single or double density with four rotation values.

For the first time you can load directly any DOS 3.3 or ProDos Hires or double Hires graphic files (including "Print Shop") and of course SOS fotofiles or other binary graphic images.

Comes complete with full documentation and diskette containing standalone SOS interpreter and ON THREE's Desktop Manager module. All popular printers, serial and parallel interfaces supported and limited color graphics capability is included.

# The Beginning ///

by Richard and Lavona Rann

### A closer look at communications

## To talk or not to talk? Can we talk?

Data communication using a microcomputer has been around from the early days. For many, dialing up another computer was one of the first joys of owning a computer. Long before there were spreadsheet programs, word processing, and long before there was any practical reason to have a microcomputer, there was data communications. It was the link between computer enthusiasts. Today there are many practical reasons to put your computer online, anyone of which is worth the expense in software and hardware. For the Apple /// owner there is an additional reason. It is just about the only way left that one /// owner can talk directly to other /// owners and one of the few quick and easy sources of help with /// questions.

In this Beginning /// article and for at least one more month, we will be discussing data communications. We will discuss what hardware and software is needed along with what a user needs to know to make an educated choice in setting up a system. Next we will explain how to set up your /// to communicate, using either of two of the major packages available for the ///. Then we will present a tour of the places /// owners congregate electronically. At the end we hope that all users will know what is needed to get started, how to do it, and have good reasons for joining in the on-line /// community.

While it was one of the earliest functions for microcomputers, it is estimated that

only 25 percent of all computer owners have a modem. That percentage is now growing rapidly. It is thought that in just a few years near half of all computers owners will own modems with many more people accessing their places of work from home. Communication and the wealth of information that it can place within reach of any computer user is said to be one of the most important reasons for owning a microcomputer.

### It all starts with a modem

In its most basic sense a modem is a device for converting a digital computer to analog and back to digital. It does this in order to send the binary code of a computer across a phone line. To accomplish this transmission it must convert the electronic *ons* and *offs* represented by the binary codes of "0's" and "1's" to sound, and it must do it in a

Today there are many practical reasons to put your computer on-line, anyone of which is worth the expense in software and hardware.

manner that another modem, at the other end of the telephone line, can reassemble into the proper binary code. The name *modem* is an acronym for this very operation of converting or modulating electronic impulses to sound and back again. Thus, the MODEM is a MOdulator DEModulator.

There are two general types of modems - acoustic, and direct line. The acoustic modem has rubber couplings on it into which you place the standard headset of a cradle telephone. It operates by creating audible sound and broadcasting it over the line much in the way a person speaks normally on a telephone. This style modem was the first type available for the microcomputers and consequently, is the least expensive. Its major drawback is that it is slow by today's standards. Modem designers found that to get greater speed and accuracy of transmission, the modem had to convert the binary signal directly to tone impulses over the phone line. This group of modems dispense with the telephone instrument completely wiring directly to the telephone line with the standard telephone connector. The reason for choosing one type over the other will be discussed in greater detail later; all that is necessary for now is to understand that both accomplish the same thing but with slightly different methods.

We humans using computers and transmitting information, do not usually have to understand the codes and the conversion process. You don't have to worry about memorizing any of the detailed information about the process. but you should be familiar with it so that you have some idea of what is happening when you have your /// talk to another computer. The first thing that occurs is that the modems actually work with a coding scheme. Often the computers on each end of a communication are not the same and store data in different ways. One thing they all have in common is binary arithmetic made up of

ON THREE February, 1988 5

"0's" and "1's." Starting with the basic common denominator of "0's" and "1's" there has to be agreement on a meaning for those symbols or no two computers could understand things that came from each other. This was solved in large part by agreement on a standard — the American Standard Code for Information Interchange once again represented by an acronym ASCII

Normally, after setting up a system to *talk* to another... one can forget about the collection of data communications terms.

(pronounced ask'ee). There are other standards, but the ASCII standard is the one ///'rs are most likely to encounter.

While one doesn't need to memorize the ASCII codes, a user needs to know that things are coded and that there are some special functions and terminology used in data communications. Normally, after setting up a system to talk to another, via a selection of software and hardware on both ends, one can forget about the collection of data communications terms. That means that if you can get someone to set up your system for you, you may be able to get along without becoming familiar with the terminology. On the other hand, you will probably find it useful to have a better idea of what is going on behind the scenes.

The keys of your Apple /// keyboard are assigned ASCII codes that vary by whether they are selected alone, or with the SHIFT key, the CONTROL key, or both keys. There are some special keys like the ESCAPE key that have lots of use in Apple /// programs and in telecommunications. This also has a valid ASCII code. The Apple /// Standard Device Drivers Manual, which was

originally provided with every Apple /// sold, has a full list of the keys and ASCII values. There is also a Desktop Manager module that brings up an easy to read chart of characters and their ASCII values. As one can guess, telecommunications is not the only place where ASCII values are used.

Even though the standard ASCII chart includes only 127 different values which could be coded with seven binary characters (127 converts to 111 1111 in binary), the standard ASCII format is often considered to be eight binary characters. The reason is that the eighth is reserved for what is referred to as parity checking. One doesn't need to know how this works, but needs to know whether the computer he or she wants to call out to uses even or odd parity checking. Communications software will use this field to force every eight bit character transmitted to an even or odd binary result. This helps trap errors in transmission so that the software may resend a garbled item, or request retransmission by the other computer.

Unfortunately that is not the only variable. There is something called word length. While one will normally be quite safe assuming an eight bit word (ASCII character, including a parity position), most communication software will ask for a choice between seven bit and eight bit word length. The difference is not something most of us need to worry about, except to be certain that we know what is required by the system we want our /// to communicate with. We have successfully communicated with CompuServe, GEnie, and the ///'s Company BBS, with eight bit words and the option "N' for no parity checking.

Local echo is a state where each character typed and transmitted is displayed on the screen. This feature is very helpful when typing in material or dealing with a host computer that does not echo back what it has received. As one can expect,

it is a variable. Some computers and their communication software *echo back* each character they receive from you, others don't. The terminology often associated with this echo condition is *full duplex* and *half duplex*. When the receiving computer echos back each character, it is considered to be full duplex of *echo on*, and you will not want your local software to do another echo, or all characters you enter will be duplicated on your screen. GEnie is the only one of the networks commonly used by lots of ///'rs that does not echo back.

Another important setting is the speed. You will be limited here by the speed limitation of your modem, the quality of your local telephone lines, and your need to have extremely high confidence

Local echo is a state where each character typed and transmitted is displayed on the screen.

in near perfect transmissions. An important concept is Bits-Per-Second (BPS) which is the common way of expressing the speed of a modem. Most of the time this is referred to (erroneously) as baud rate. Actually baud refers to rate of change rather than the actual speed. BPS is the rate at which data is transferred. To be consistent with standard practices, you will probably want to use the term baud, but remember that BPS and baud rate are generally used to mean the same thing. In practice 300 is the slowest rate generally used; behind that is 1200 and 2400 all the way up to 9600. Over the past few years 1200 has become the standard speed, but most public data services allow for connecting at all three speeds. 9600 is just now becoming a useful speed for some applications. While still not generally available for use, higher speed modems are becoming more common, and it is certain higher speeds will someday be the standard.

As a general rule of thumb, a person with a good reading speed can read textual material received at 300 BPS as it scrolls across the screen. 1200 BPS, being four times faster, requires someone who is a speed reader. 2400 BPS cannot normally be read as it is received. In actuality, the rated BPS is not what you receive when communicating at a given speed. The higher the transmission speed, the more likely that other factors will actually slow down the communication process. A classic example is the use of multi-user systems such as GEnie or CompuServe during the heart of the evening. The number of users on the systems at those times are quite high and the systems cannot always serve each person as quickly as

your system can take the information. Errors caught by parity checking or other checking protocols (to be covered in a later column), can also slow down the effective rate at which your computer actually gets the data.

Errors ... can also slow down the effective rate at which your computer actually gets the data.

Each speed has its purpose. In order to understand some of these different purposes, we need to briefly discuss what types of uses there are once the computers can communicate. The most common use by ///'rs seems to be the use of bulletin board services/areas. In this

case, you are getting text data and possibly uploading (sending to the other computer) text data as well. You may be reading it interactively (while it goes by), or just saving it to disk for later reading. On the other hand, you might be doing something that requires a lot of interaction like taking part in a conference (discussion that is happening as they say on television "live"), or other function that requires you to react to things that appear on your screen. Finally, a user might just want to be collecting large amounts of data for later use when the communication session (analogous to a telephone call) is done.

The major variable is the amount of interaction required. At the higher speeds the computer on the other end will spend relatively a lot of time waiting for the response. It doesn't just get a continual stream of data, or send a continual stream. As much as we hate to

7

### NEW LOW PRICES ...

# Reconditioned 512K Apple ///s with Monitor /// ONLY \$899 - you save nearly \$250! 256K Apple /// and Monitor /// now sells for \$549! A \$200 savings!

Due to the increased demand at these prices, call *ON THREE* before ordering for assurance of the availability of these fine computers. Don't forget to include \$50 shipping and handling per order.

Backed by *ON THREE*'s limited 60 day warranty.

To order call:1-800-443-8877
or in California call 1-800-331-1418
or write:
ON THREE, Inc.
Order Dept.
P.O. Box 3825
Ventura, CA 93006

ON THREE February, 1988

think of it, the human having to evaluate and send a response, is normally a slow portion of the process. Most services, charge a premium for using faster speeds, and higher speed modems certainly cost more. It would actually cost more to use a higher speed if everything were equal. On the other hand if a user is doing something with very little interaction, like downloading (moving from one computer to another), then the faster the better, regardless of the premium charges. This assumes like most economics professors that all other things are equal. As a rule of thumb, use 300 or 1200 BPS (baud) for highly interactive things, and higher speeds, if you have access to them, for strictly computer to computer communications (without you in the middle).

When the two modems are connecting one computer with another computer they transmit two separate carrier signals. These signals are at different frequencies and are the pathways which the data is sent back and forth between the modems. A modem will receive on one frequency and send on the other. This way the modems will not cross data. Also if a carrier stops broadcasting it usually means that one modem has broken the connection. You will recognize carrier signals after listening in a few times while the connection is being made between your modem and the one on the other end. Caution: Don't pick up a phone on the same line to listen in! It is a good way to introduce *garbage* into what either computer receives and mess up your entire session.

A special low pitched signal can be sent from one modem to the other to stop the flow of data. This is called a *break*, and is used in many ways. Most commonly, it is used to momentarily stop the flow of data at a point. Again, a user is often asked what to use to indicate a break. The /// doesn't have a break key, so you will have to depend on your communications program to give you an option to meet this need.

The final items that normally require a little understanding for setup are *Send Line Feed After Carriage Return* and terminal settings. Just like the differences between other options, there are two general ways of handling end of line conditions. Some computers require a line feed character after each carriage return character and others don't. Most software defaults to Yes.

Terminal settings have to do with choice of screen width, number of lines per screen, and other special terminal options that may be available to users of the system you are communicating with, or via your communications software. Normally, the default terminal emulation is ASCII. That means that

your /// is not really working as a specific type of terminal, but as a general ASCII communications device. Many systems support VT52 and VT100 protocols. Which are standards developed by DEC for their VT52 and VT100 terminals. If you don't have reason to know otherwise, just use ASCII.

One will, however, need to know about wraparound. If something is sent to your screen that is wider than the number of characters your screen can print, do you want it to disappear off the edge of the screen, or automatically move onto another line on the screen? That is the simple question of wraparound. Normally, automatic wraparound makes sense. The one exception we have found is if we are also recording or saving the data to disk and we want to be able to print it as it came in. This was a major issue for us when we first got our /// and communicated with a DEC machine with 132 character screen capabilities. Formatted 132 character reports don't look too great when an extra line break is added after 80 characters.

In the next month or two, we will cover how to select and set up a modem, an introduction to Access /// and the Communications Manager and what reasons you might want to use your /// for communications. We will cover a brief introduction to the /// section on CompuServe, the ///'s Company Bulletin Board and a little about GEnie.

-///-///-

### Special Combination Offer

There's a great deal more you can do with *ON THREE*'s O'Clock if you have the *Desktop Manager*. Wherever you want, you can display the current date and time on the screen with one keypress. Since this is a background function, you can be word processing with AppleWriter or entering data in VisiCalc and with one keystroke you can obtain updated time information. In addition, you can use the *Desktop Manager*'s appointment calendar to enter appointments or messages. Like magic, no matter what you are doing, the system will alert you of the appointment.

The *Desktop Manager* also includes a calculator and a notepad for your convenience. Purchased together, *ON THREE* offers the clock and the *Desktop Manager* for only \$165.95 plus \$8 s/h.

# Desktop Manager/ ON THREE O'Clock Combo \$165.95 plus \$8 s/h

8 February, 1988 ON THREE

# Desktop Publishing ///

### by John Lomartire

### Printing textfiles in columns

Word processing is one of the most powerful tools of computer software. It may also be the most widely used. Most of the time, a user is interested in producing typed output that has a line of text across the entire page, but there are also many instances where the text output is desired in columnar form. In general, word processing software does not allow this kind of printout.

Are we then doomed to non-columnar pages from word processing files? Not necessarily. With a bit of planning of the layout, and the use of the BASIC program given here, multiple columns of text per page can be produced. In this article, all directions refer to AppleWriter and Business BASIC software, but with suitable alterations, the concepts should be applicable to any other word processing/BASIC combination.

Start by entering the entire text in stan-

With a bit of planning of the layout, and the use of the BASIC program given here, multiple columns of text per page can be produced.

dard word processing fashion. Next, on a piece of paper, layout the desired printing format. This starts with noting the printer character spacing, the entire paper width in terms of characters, the desired margin spacing, and spacing between the columns.

### For example:

With a printer spacing of 12 characters per inch, an 8 1/2 inch wide sheet holds 102 characters. If each sheet is to hold two columns, each 35 characters wide, with left and right margins 14 characters wide, the spacing between the two columns is 4 characters wide. (This arrangement totals 102 characters.)

```
| 14 | 35 | 4 | 35 | 14 | margin text space text margin
```

Go into AppleWriter, and with a blank screen being displayed on the monitor, save the screen (nothing) to disk with an appropriate file name, for example, .D2/FORMED.TEXT, to put the file name on a disk.

Press CONTROL-P ? and set up these printer control commands:

```
IM0
RM35 {The desired column width}
CR0 {No line feed}
PD.D2/FORMED.TEXT {Use selected filename}
```

Also set PI and PL high enough to avoid pagination while printing to disk.

Using the command CONTROL-P NP the original text is stored on disk under the selected file name as a textfile with the proper column width.

The next step is to count how many lines there are in the new text arrangement. An easy way to do this is to press CONTROL-P ? and set up these printer control commands:

```
PI10 {Shows page break every 10 lines}
PL20 {A 10 line space between pages}
PD.CONSOLE {Look at layout on screen}
```

By using CONTROL-P NP and counting the number of 10 line pages, plus the number of lines on the last page, a total line count is obtained.

Once the total number of lines have been counted, lay out the number of multicolumn pages are needed to hold this entire amount of text. For example, if the total lines amount to 35, and there are to be two columns of 10 lines per column on each sheet, then two sheets will be needed. Two 10-line columns mean 20 lines per sheet,

9

so on the second sheet, the current arrangement is five lines short.

Load .D2/FORMED.TEXT and add five more....RETURNS.....to bring the total number of lines in the text to 40. SAVE THIS MODIFICATION as .D2/FORMED.TEXT (or any other suitable name).

Now we go to the BASIC program COL.PRT.OUT.

SET UP THE PRINTER. Have it activated and ready to receive text from the computer.

LOAD and RUN COL.PRT.OUT. Respond to screen prompts. Please see Example

After this information has been entered, the program will produce the desired two column print-out of page 1. Change paper in the printer and hit any

key to get the similar two col-

umn print-out for page two.

The program, as written, is for double column output on two separate sheets. However, it is readily apparent that with small changes in the BASIC program any number of columns can be printed out on any number of sheets.

The Business BASIC program (COL.PRT.OUT) that produces multicolumn output per sheet is shown in Figure 1.

If more than two columns per sheet are desired, change lines 1120 and 2020.

In line 2000, the number 2 is equal to the (column number of the left hand column on sheet 2) minus 1. For example, for sheet #2 the third column is printed on the left side (first two

### Example 1

Enter FULL filename of textfile: .D2/FORMED.TEXT

Enter number of lines per page: 10

Enter number of pages: 2

Enter the total number of lines to be printed: 40

Enter the number of spaces between columns: 4

Enter the number of spaces for the margins.

Press the spacebar the required number of times: [Press spacebar 14 times,.....then RETURN]

Enter how many characters are allowed per column: 35

### Figure 1

100 HOME

136

138

140 REM VARIABLE LIST

150 REM NAME\$ is full name of file to be read

151 REM LINES% is the number of lines per page (one column)

152 REM PAGE% is number of pages to be printed (double columns) per page

153 REM COL.SP% is the number of spaces between columns

154 REM MARG\$ is the number of spaces for the margins, left and right equal

155 REM MAXLINE% is the TOTAL number of lines in the whole file

156 REM COLLECT is a FOR/NEXT variable

157 REM ROWLINE\$ (COLLECT) is the line by line reading of the file

158 REM KEY\$ is a get-key

159 REM CHAR.LINE% is the number of characters per column

160 REM T2% is the tab spacing to the second column

196

198

200 INPUT"Enter FULL filename of textfile: "; NAME\$

210 PRINT:PRINT

220 INPUT"Enter number of lines per page: ";LINES%

230 PRINT:PRINT

240 INPUT"Enter the number of pages: "; PAGES%

245 PRINT:PRINT

250 INPUT"Enter the total number of lines to be printed: "; MAXLINE%

255 DIM ROWLINE\$ (MAXLINE%+2)

260 PRINT:PRINT

280 INPUT"Enter the number of spaces between columns: ";COL.SP%

290 PRINT:PRINT

300 PRINT"Enter the number of spaces for the margins."

320 INPUT"Press the spacebar the required number of times: "; MARG\$

330 MARG%=LEN(MARG\$):REM Convert string to integer

10 February, 1988 ON THREE

### (continuation of Figure 1) 350 PRINT:PRINT 400 INPUT"Enter how many characters are allowed per column: "; CHAR.LINE% 480 T2%=MARG%+CHAR.LINE%+COL.SP% HOME 490 500 OPEN#1, NAME\$ 560 FOR COLLECT=1 TO MAXLINE% INPUT#1; ROWLINE\$ (COLLECT) 58.0 600 1000 REM PRINTING OUT THE FIRST PAGE 1020 OPEN#1, ".PRINTER" 1040 OUTPUT#1 1100 FOR TYPO=1 TO LINES% 1120 PRINT MARG\$; ROWLINE\$ (TYPO); TAB (T2%); ROWLINE\$ (TYPO+LINES%) NEXT TYPO 1140 1500 OPEN#2,".CONSOLE" 1520 PRINT#2; "Change paper in printer. Hit any key when ready.": GET KEY\$ 2000 FOR TYPO=(2\*LINES%+1) TO(2\*LINES%+LINES%) 2020 PRINT MARG\$; ROWLINE\$ (TYPO); TAB (T2%); ROWLINE\$ (TYPO+LINES%) 2040 NEXT 5000 CLOSE: END

### Figure 3

Apple Business BASIC allows external subroutines (assembly-language) procedures or functions that are not part of BASIC) to be loaded and executed from BASIC programs. You can use both external subroutines that you write, and those included with your master diskette, you will see some Apple. For example, there is a library of special purpose

subroutines for displaying graphics supplied with Apple Business BASIC, described in the appendix on the invokable Graphics Module, that can be used by your programs.

If you catalog your Business BASIC files with the extension ".INV". These are external routines.

on sheet 1), so 3-1=2. If we were to print up to five pages, the left hand column on the fifth page would be #9 so the factor would be 9-1, or 8. This same calculation holds for other multi-column arrangement factors.

Figure 2 shows the text as entered into the word processor. Figures 3 and 4 show the printed output (without margins) of this same text in two 10-line columns on two separate sheets.

I would welcome your trying this procedure and letting me know of any improvements that you have made. Obviously, headers and footers could be put into the program so as to appear on each page, if desired. Other advances could also be included.

-///-///-







#### Figure 2

Apple Business BASIC allows external subroutines (assembly-language) procedures or functions that are not part of BASIC) to be loaded and executed from BASIC programs. You can use both external subroutines that you write, and those included with your Apple. For example, there is a library of special purpose subroutines for displaying graphics supplied with Apple Business BASIC, described in the appendix on the invokable Graphics Module, that can be used by your programs.

If you catalog your Business BASIC master diskette, you will see some files with the extension ".INV". These are external routines. There are two other groups of related files that you should be aware of, both having the same name as external files: One with the extension ".DOC" (for documentation), and one with no extension, which are demonstration programs.

If you run a program with the .DOC extension, it will describe the use of its associated external routines. The program file with no extension demonstrates program use of its associated external routine.


ON THREE February, 1988 11

#### Figure 4

There's two other groups of related files that you should be aware of, both having the same name as external files: One with the extension ".DOC" (for documentation), and one with no extension, which are demonstration programs.

extension, it will describe the use of its associated external routines. The program file with no extension demonstrates program use of its associated external routine.

If you run a program with the .DOC



### **ON THREE Presents... The Communications Manager**

**The Communications Manager** is a powerful tool that allows your Apple /// to communicate or *talk* to other computers or services such as CompuServe<sup>TM</sup>.

If you are familiar with other telecommunication programs such as Access /// or Terminus, you should be pleasantly surprised. VT-52 terminal emulation makes the program as powerful as any other Apple /// communications package. You can record incoming text to a printer or disk file for later viewing and transmit standard ASCII and Pascal Textfiles automatically. **The Communications Manager** has almost every feature of those popular programs plus an important extra.

This extra is error free transmission of files via the popular **XModem** and **Binary II** file transfer protocols. This means that you will be able to transfer programs and data - all types of files - between your Apple /// and virtually any other computer system.

The Communications Manager has all of the easy to use features of other ON THREE products, and it's the most powerful communications package available for your Apple ///. It's the *only* communications package available today for your Apple /// that completely supports the powerful Xmodem *and* Binary II protocols.

Included with this package is a version of **The Communications Manager** which runs as a stand-alone program and a version that can be installed as an accessory under **The Desktop Manager**.

If you have The Desktop Manager, you get the best of both worlds. You can be inside /// E-Z Pieces or VisiCalc and send a spreadsheet or data base file directly! The hundreds of Apple // AppleWorks templates available on bulletin board systems like CompuServe and others can now be yours! Thousands of pictures and other graphics images on CompuServe and other systems can be downloaded to your Apple /// with ease - with The Communications Manager. All this for only \$49.95 plus \$3 shipping and handling. Order your copy today!

# StemWriter ///

### by Steven Brineaux

### The WYSIWYG word processor

What does an Apple /// user get when combining an unusually powerful text formatter, a fast, feature-packed text editor, and a highly intuitive, easily-learned command structure? A user gets a surprising word processor by the name of StemWriter — written nearly four years ago in Australia and virtually unknown until ON THREE recently decided to assume marketing for the package.

### **Features**

In computer jargon, StemWriter would be classified as a WYSIWYG (pronounced "whizzy-wig") word processor; WYSIWYG is an acronym for "what-you-see-is-what-you-get". In human terms, this means that Stem-Writer shows you on-screen exactly what the document will look like when it is printed on paper — before it is printed. This feature is extremely important in a word processing program since it can save one from frustration. paper and time-consuming surprises while trying to get a certain paragraph all on a single page, or trying to place footnotes "just-right." Many word packages promise processing WYSIWYG in one form or another, but few deliver on the promise as well as StemWriter: subscripted, superscripted, overstruck, underlined and boldfaced text, as well as footnotes, line and page breaks are all accurately displayed on the screen. StemWriter can even display special punctuation symbols or foreign-language characters onscreen (and print them too, if your printer is up to it), making it suitable for technical word processing applications.

The program operates on documents and file; which can be letters, memos, reports, lists, tables — virtually any textual material typed into the computer. The difference between the two is that files are named (using SOS conventions) and reside on disk, while documents are numbered and reside (partially or entirely) in memory; while either documents or files can be formatted, only documents can be edited. StemWriter allows up to eight documents to be in memory at any one time, any two of which can be displayed simultaneously. Only one document however, can be actively edited at a time.

Switching between documents in memory is accomplished via a menu selection. The only limits to the size of documents StemWriter can create are those imposed by the memory size and disk storage capacity of your Apple. With a 256K machine, roughly 160K is available for document workspace; on a 512K machine, almost 420K is available. If you wish to work with documents larger than the free memory space on your machine permits, StemWriter allows cutting documents into smaller portions which can be independently manipulated. A document can contain up to 65,535 (64K) segments, each of which can be up to the free memory space of your computer in size; using this technique, StemWriter can theoretically create documents larger than the 16mb file size limit imposed by SOS. We did not test this particular limit.

Although the very thought of 16mb word processing documents is heady

indeed, the real value of segmented files is not in the ability to create ridiculously large documents. StemWriter uses segmented files to tackle complex functions, like merging personalized addressee information into form letters, creating mailing labels, and manipulating blocks of text in very database-like ways (sorting and selecting information based on simple conditional tests — and, or, not).

The editor normally displays a single document in a window 22 lines deep by

# Switching between documents in memory is accomplished via a menu selection.

any number of columns up to 240 wide. Using simple commands, one may split the display area into two equally-sized vertically-stacked windows (each nine lines deep). In split-screen mode, each window can display the same or different documents. While the row-depth of the display window is fixed, the column width can be changed at any time. When the document width is greater than 80 columns, the window jumps horizontally in 40-column increments as the cursor is moved beyond the current window edge.

StemWriter uses the numeric keypad and OPEN-APPLE key to invoke command prompts and menus. Using the arrow, RETURN, and command keys, the cursor can be moved in character, word, line, and paragraph increments.

ON THREE February, 1988

There are also direct commands to jump to the beginning or end of the document. Additionally, the TAB key leaps the cursor forward by a configurable number of columns, and the ESCAPE key is a general-purpose cancel command, useful for changing your mind about operations in progress. There isn't, however, any general-purpose undo command to reverse the effect of editing operations. For Apple /// plus users, the DELETE key is supported, although in a non-standard way: unlike most programs which interpret DELETE as a destructive backspace, StemWriter uses DELETE to erase the character under the cursor — similar to the action of OPEN-APPLE RIGHT ARROW in the System Utilties program. Also, StemWriter distinguishes between the ENTER and the RETURN keys. RE-TURN is treated as an absolute carriage return/line feed during text entry and displays unwanted control characters in menu prompts; ENTER is treated as a request to display the amount of free memory remaining while in the text editor and as a carry-out the displayed command key in menu prompts.

In addition to providing the usual copy, delete, and move commands for manipulating blocks of text, StemWriter ups the ante by allowing copy, delete and move to operate on columns of text. This feature alone is worth the price of admission for those who have struggled with integrating lists or tables into documents using conventional /// word processors. An additional bonus is the ability to align text by a particular character, for example, a decimal point embedded in a number. Equipped with character alignment, one can quickly enter a group of numbers without regard to correct format:

> 65.994 1.73 4109.2 212.5 .997

and then painlessly reformat them so that all the numbers line up with respect to the decimal point:

> 65.994 1.73 4109.2 212.5 .997

simply by telling StemWriter to align the column and then passing the cursor up or down the column of numbers.

In addition to the unusual ability to treat text as discrete blocks or columns, StemWriter also allows text to be defined as *special fields*, which are afforded special handling by the editor/formatter. Although the concept sounds a bit abstract, special fields are nothing more than text with specific attributes that control their appearance; underlined text is one kind of *special field*. In all, StemWriter defines eight special

Reserved fields can be used to reserve white space on a page for a photograph or other addition after the document has been printed.

fields: underline, boldface, footnote, protected, comment, classified comment, local and reserved. Underline, boldface and footnote text fields are self-explanatory. Protected text cannot be changed by standard editing commands, nor is it affected by document formatting; as such, it is ideal for creating the boilerplate portions of form letters. Comment text is ignored when documents are formatted or printed; commented text appears only in the editor and is useful - recommended for noting the document number, SOS file name, or other vital statistics. Classified comments are special-purpose

comment fields used by StemWriter to create form letters and manipulate text inside segmented files. Local fields are used to alter document format settings—the margins or the paragraph indent size, for example—of particular portions of a document without disturbing the overall document format settings. Reserved fields are a special case of local field which forces the text formatter to place the entire contents of the reserved field on a single page. They can be used to reserve white space on a page for a photograph or other addition after the document has been printed.

StemWriter also has a simple key macro facility referred to as user keys in the documentation. A user key is one of the main keyboard numeric keys (0-9) used in conjunction with the OPEN-APPLE modifier key. When activated, a user key types out a string of text or Stem-Writer commands just as if you had been typing at the keyboard. Definitions for individual user keys are limited to 31 characters in length; however, user keys may invoke one another. thereby providing for definitions nearly 300 characters in size! By default, user key ZERO [0] is defined as the current system date in the format "February 7, 1988." Note the period appended to the date.

The command structure is logical and easy, which is fortunate since Stem-Writer lacks any kind of on-line help facility. Commands are initiated by pressing a key on the numeric keypad, which displays a command prompt on screen. Below is a sample of a command line prompt, in this case from the Find/Replace command:

Srch :: Dir [>] : Count [1 ] : Bound [Doc.] : Case [Exact] : Mode [Lit]

Sub-option parameters are adjusted by first highlighting the bracketed default value using the right and left-arrow keys. Once selected, the default value is changed by using the UP and DOWN

ARROW keys to scroll through the allowable range of values; underlined values are special. these values are changed by directly overtyping them with a new value. StemWriter will beep and refuse to accept invalid entries in an underlined sub-option field. *ON THREE* refers to this command structure as *point and see* in its advertising. Although, it is quite a departure from normal Apple interfaces, it is quickly-learned and works well.

Another unusual aspect of StemWriter is that it tries to eliminate the disparate insert and replace text entry modes in other word processors by providing a uniform text entry environment. A noble aspiration, but a failed one. StemWriter's uniform text entry environment is replace mode, wherein typed text overwrites whatever existed previously, whether the previous contents of the window be blank spaces or the Gettysburg Address. There is also an

The save command also optionally creates backup versions of documents to minimize the possibility that valuable files will be overwritten.

insert mode, which is toggled into action by the keypad '0' key.

The program includes a SOS utilities menu featuring a limited number of SOS commands: file rename and delete, create subdirectory, list directory, and list volumes (not devices, just disk volumes) on line. All pathname entries are limited to about 75 characters in length, and illegal entries (pathname syntax errors) are politely trapped.

The editor's load and save commands feature several unique extensions. One may work with whole or segmented

documents, and non-contiguous documents segments can be loaded or saved. Documents can be optionally encrypted during save operations. Encrypted documents are encoded using a keyboard-entered password. Once encrypted, StemWriter will not delete, rename, or load the file without the correct password being supplied. Although encrypted documents are stored as standard SOS text files, they cannot be gainfully accessed by other application programs because they contain randomized ASCII characters. If the password is forgotten, there is no provision for retrieving the file's contents. I am no cryptologist, but I'd say StemWriter's encryption facility offers a good degree of security. The save command also optionally creates backup versions of documents to minimize the possibility that valuable files will be overwritten.

Like the editor, StemWriter's text formatter is fast and full of unique and powerful features. Both documents or files can formatted, and formatted text can be previewed on screen or saved to disk for later printing. Three levels of hyphenation control are possible: manual, automatic and none. StemWriter's hyphenation rules are based solely on the number of characters which will fit on a given line. Consideration is not given to phonetics or proper grammar. In manual operation, each word encountered during formatting as a candidate for hyphenation is presented with the maximum number of characters which fit in the remaining space on the line indicated; using the cursor keys, a user can mark the point (preceding the absolute maximum breakpoint) at which hyphenation is to occur. In automatic operation, StemWriter splits words without giving you the chance to intervene. The third hyphenation option, none, is precisely that.

Other formatting/printing capabilities of special interest include numbering of not only pages but *lines* as well. It offers

the ability to format only specific portions of documents; support for COLOR printers, proportional-spacing printers, and a real stand-out: the ability to format text into up to four columns per page, with control over the intercolumn margin size! If that's not enough, StemWriter provides for sending command sequences to control hardware print spoolers and is even aware of cut-sheet feeders. Even without additional hardware or software. StemWriter can print one document while you work on another — making smart use of the ///'s interrupt-driven nature and .CONSOLE typeahead. Somebody pinch me, this is a dream! The only fault I found was the surprising omission of support for italic printing (Italics are a standard feature of Epson and other printers).

There is a separate utility disk included which handles a number of useful if somewhat less-frequently used functions: creating mailing labels; counting words and sentences in a document file; sorting, copying, and merging segmented documents; performing logical selections on the contents of segmented documents (using classified comment fields); formatting disk volumes; converting a StemWriter document file into an ordinary SOS Pascal or ASCII text file; and configuring StemWriter for use in your specific hardware environment. Like the main program, the utility functions generally work well and generally work quickly - and there is still no online help. The utilities are menu-driven. though the interface is more ///-like than in the main program.

The configuration portion of the utilities bears a good deal of examination, since proper configuration is vital in exploiting the full power of StemWriter. It allows the command keys, printer attributes, paper sizes, character sets, and user-defined keys to be changed.

StemWriter ///
continued on page 31

### PRODUCTS AVAILABLE FOR THE APPLE /// COMPUTER

SOFTWARE s/h
AppleFile ///. The professional management solution. Originally \$195 now only\$99 + \$7
Apple /// Pascal Version 1.1. Develop and execute programs. Was \$250 now only \$99 + \$7
<b>Apple</b> /// <b>Pascal Update Debugger Version 1.2.</b> only
BPI General Accounting. Receivable, payable, double entry. Originally \$495 now only\$99 + \$7
Business Basic by Apple, Inc. The most powerful basic available. Excellent value. only \$99 + \$5
The Desktop Manager. The Expandable Productivity Tool. only
The Desktop Manager Accessories
ASCII Chart. Lists all values of ASCII keyboard characters. only
The Communications Manager. Allows the /// to talk to other computers and services. $$49.95 + $3$
The Disk Manager. Replace System Utilities. Copy, list, rename files & more!.only \$44.95 + \$3
The Graphics Manager. Acclaimed as the best graphics printing program ever! only \$39.95 + \$3
<b>The Macro Manager.</b> Thousands of keystrokes may be assigned to a single key! <i>only</i> \$44.95 + \$3
Super Disk #1. All the popular add-on accessories you asked for on one disk!.only \$39.95 + \$3
Super Disk #2. File View, Change Font, Show Time, File Print, much more! only \$24.95 + \$3
Disk of the Month (DOM)
Draw ON /// The Graphics Tool for the Apple /// with Mac-like utilities!only \$179 + \$5
Fortran 77 Compiler Original, unreleased version Requires Pascal. only
Lazarus ///. File Restoration Disk.If you erase a file Lazarus can restore it! only
Mail List Manager. Stores up to 960 entries on one disk, combine any no. of disks. only \$99 + \$7
PFS Hard Disk Version. Runs under Catalyst or Selector without using originals. only \$15 + \$3
Quick File //. Manages medium size data bases. Original price \$100 now only
RAM Diagnostic Disk. Specify 128K or 256K. only
Selector ///. Program Switching Utility. Requires at least 256K. only
StemWriter ///. Sensational new word processor from Australia. only
/// <b>E-Z Pieces.</b> All time best selling word processor, data base and spreadsheet. <i>only</i> \$135 + \$3.50 <b>ThreeWorks</b> . Bibliography of everything ever written or made for the ///. Requires /// E-Z Pieces \$39.95 + \$3
UncopyProtect Driver. Make back ups of VisaCalc, Advanced VisaCalc, AppleWriter // \$29.95 + \$3
Update - Draw ON /// Printer. (Send us your original Draw ON /// disks). only
Update - The Graphics Manager ///, specify the color or black and white version. only \$15.00 + \$2
GRMER
Card Machine. Las Vegas style blackjack game. <i>only</i>
Fruit Machine. Slot machine type game. Sound effects and graphics! only
Mr. Sandman. Modeled after Man! Stand-alone and Desktop Manager versions. only\$19.95 + \$2
Game Combo Special! All four games listed above. only
HARDWARE  Resort distinguish Apple /// commuteurs As good as powel. Complete with 00 day we were notice.
Reconditioned Apple /// computers. As good as new! Complete with 90 day warranty.
512K Apple /// with monitor. only
256K Apple /// with monitor. only
512K Memory Upgrade by ON THREE includes board, disks and instructions only\$354 +\$10
256K Memory Upgrade. Complete with instructions and confidence disk. only
128K Spare Memory Boards. Inexpensive insurance in case your board goes bad only \$25 +\$10
Microprocessor Chip (65C802). only
Modem - 2400 BAUD. Our modems come in rugged aluminum cases only

February, 1988 ON THREE

16

H	4	R	D	W	4	R	F.	0	con	1 i r	nned	9
11 11 /	٦,	# W	11 11	W W	~	# W	H '4 .		0. 0.0111	8 8 8	0 0 0 0 0 0 0	4 .

ON THREE O'Clock. Easy to install, displays, date and time. only
Silentype Printer by Apple, Inc. Used. An exceptional value at only
Apple IIe Mouse for the ///. You need a mouse to fully enjoy Draw ON & other programs \$160 + \$5
Apple UniDisk 3.5 800K Drive. Compatible only with ON THREEs driver. only \$499 + \$10
BOOKS, TRAINING MANUALS and MAGAZINES
Backup /// Users Guide and Disk. An excellent value at only \$49.95 + \$3
McGraw Hill Guide to the Apple ///. A must for all new /// users. only \$29.95 + \$3
ON THREE Magazine subscription: \$40 in US; First Class in US \$52; APO, FPO, Canada and
Mexico \$60; Europe, South America, Asia, Pacific Islands and Australia \$84.
ON THREE Magazine back ssues. \$5 each. Price includes US postage. Ask for foreign mail rates
Resource Guide for the Apple /// Computer. Copy of original, list whats available for ///. \$15+\$3
Service Reference Manual and Complete Schematics for the Apple ///. only \$99 + \$5
SOS Device Drivers Writer's Guide. A guide to SOS drivers. Originally \$25 now only \$19 + \$3
SOS Reference Manual and ExerSOS Disk. A complete guide to SOS. Two volumes \$50+\$3
Standard Device Drivers Manual. Apple used to pack these with ///'s. Only a few left \$39.95+\$3
System Utilities Training-An Introduction. only
Will Someone Please Tell Me What An Apple /// Can Do? 95 page software guide \$3 + \$2
MISCELLANEOUS
Binder Attractive vinyl binder protects twelve issues of ON THREE magazine only\$9.95 +\$3

Binder Attractive vinyl binder protects twelve issues of ON THREE magazine only............\$9.95 + \$3

Dust cover Heavy duty vinyl. Protection for your Apple ///. With monitor and profile. only.\$12.95 + \$3

Dust cover Keep dust, dirt and static away from your ///. Apple /// with monitor. only .... \$11.95 + \$3

I Love My Apple /// Sweat Shirt. Warm cotton-blend. Sm/med.Blue-yellow-gray-white. \$18.95 + \$3

I Love My Apple /// T-Shirt. Blue- tan-white and yellow. Sizes s,m,l,xl. 100% cotton...\$11.95 + \$3

Insurance for 256K and 512K Memory Boards. Covers immediate replacement in case of failure. Prices listed are per year and at time of purchase only. \$50 for the first board: \$40 for two boards: \$35 for three boards: \$30 each additional board. Any *original* purchaser of an ON THREE 512K memory board can also purchase insurance after elapse of 10 day grace period at the following rates: \$75 per year for the first board \$65 for second board: \$50 for third board and \$40 for every additional board.

## **Apple IIGS Products Available From ON THREE**

4 MegaByte Ram Card. 0K. \$149 + \$10
With 1,024K Check with us for current price
With 2,048K Check with us for current price
With 4,096K Check with us for current price
The Desktop Manager Main Accessories. \$89.95 + \$6
The Communications Manager. \$49.95 + \$3
Super Accessories Disk #1. \$39.95 + \$3
The Disk Manager. \$39.95 + \$3
Dust Covers. \$9.95 + \$2

TO ORDER: CALL TOLL FREE!

U.S.A. (800) 443-8877 California only (800) 331-1418

Or write: ON THREE, Inc. 4478 Market Street, Suites 701-702, Ventura, CA 93003 USA

We accept VISA, Master Card and American Express. Shipping charges listed are within the U.S.A.. Ask for foreign shipping rates. Add 3% sur-charge to orders charged to American Express. CA residents only, add 6% sales tax. Items returned without a prior authorizaton (RMA#) will be returned to sender at senders expense. Returned items are subject to a 15% restocking fee. Because software is copyable no software returns can be accepted. A catalog with complete product descriptions and a magazine bibliography available upon request. Prices subject to change without notice. Not responsible for typographical errors.

ON THREE February, 1988 Page 17

### **NEW from ON THREE -**

## Memory Board Insurance!

ON THREE is now issuing purchasers of the ON THREE 512K memory boards, an insurance policy that offers the ultimate in protection and peace of mind. Whenever you bought your 512K memory board, you will be eligible for the is valuable protection.

ON THREE has always given a full, unconditional 90 day warranty on its 512K memory upgrade, including repair, replacement, parts and technical assistance. After the original 90 day warranty has expired, ON THREE now offers all registered owners of ON THREE 512K memory upgrades an insurance policy that will cover, in the event of failure of the 512K memory upgrade, the immediate shipment of a replacement 512K memory board. This insurance also includes free parts replacement and unlimited technical assistance (pertaining to the 512K memory upgrade) for the life of the policy.

When you purchase *ON THREE*'s 512K memory board insurance at the same time you buy the *ON THREE* 512K memory upgrade(s), or if you purchase the memory board insurance within the 10 day grace period allowed after you have purchased and received the board(s), the yearly premium is \$50 per year for the first 512K board, \$40 per year for the second board and \$35 per year for each additional board purchased. When you purchase insurance at the same time you purchase the upgrade, your 512K warranty is extended from three months to a full 15 months of protection.

Any original registered owner of an *ON THREE* 512K memory board is also eligible to purchase this valuable protection. When you purchase the *ON THREE* 512K memory board insurance at any time after the elapse of the 10 day grace period (as described in the preceding paragraph) the cost for a full year's protection is \$75 per year for the first board, \$65 for the second board, \$50 for the third board and \$40 per year for each additional *ON THREE* 512K memory boards insured.

To apply for this valuable protection, send your name, address, telephone number, number of boards you want insured, date(s) of purchase, where the boards where purchased from, and your check, money order or VISA, MC or AE number and expiration date to *ON THREE*. An official *ON THREE* Insurance certificate will be issued in your name and mailed to you immediately upon receipt of payment.

### Memory Upgrade

We know that there are still 90,000+ Apple ///'s out there that have not upgraded to 512K of memory and we are committed to letting all Apple /// owners enjoy the benefits of an enhanced Apple ///.

For larger spreadsheets, data bases, word processing documents and faster program utilization, you can't lose! If you have any questions about the upgrade, feel free to call ON THREE.

### The 512K Memory Upgrade includes:

Complete installation and guide for use.

Ultra-fast RAMDisk driver with demonstration programs.

System Utilities 1.2 which permits larger driver files.

512K Upgrade utility which updates your programs.

Industry leading three month warranty!

Free technical support on the 512K upgrade during the warranty period.

State-of-the-art 256K memory chips.

512K Memory Confidence Program

### \$354 plus \$10 s/h

Send in your old 256K board for \$35 software credit toward your next purchase. Installation is \$50! Available by appointment only.

### 256K Memory Upgrade

If you don't want to upgrade your Apple /// all the way to 512K, but want more memory for your ///, order the 256K Memory Upgrade today! It's specially priced at only \$89 plus \$10 s/h Hurry, supplies are limited. With a 256K equipped Apple ///, you will be able to use the newer programs that require a minimum of 256K. Programs like Selector ///, Catalyst, Draw ON, The Desktop Manager, Lazarus and more! The price of the 256K Memory Upgrade may never be this low again. If you decide that you want to upgrade to 512K, we even offer a generous rebate on your 256K board.

### The 256K Memory Upgrade includes:

Complete installation and guide for use. In dustry leading three month warranty!

Free technical support on the 256K upgradeduring warranty period.

Apple /// 256K memory board.

256K Memory Confidence Program

\$89 plus \$10 s/h Order today!

# Ranntings

### by Richard and Lavona Rann

### Monomaniacal Missionaries

Not too long ago we took a short trip which meant that we were away from home and our computers for awhile. While the trip was interesting, even fun; a strange sense of loss began to creep into our days. Once analyzed, its cause was identified. Our computers were somehow reaching out across the miles to us and calling us back. Since we both use computers to do work, the computers were part and parcel of the very things we were escaping. This was a basis for some intense discussion. Was our response to being away from our computers the symptoms of an addiction? We've already admitted to looking at computer stores while on trips away from home. Was it possible that computer usage, like alcohol consumption, had a level of use that could overwhelm an individuals common sense and draw them further and further into some form of substance abuse?

Before we arrived at an answer we met a man who gave us another piece of the puzzle. His name is Don Williams, and he is a longtime resident in the land of microcomputers. He sports an Apple five-year pin even though he is no longer an Apple employee. For some 15 years before moving to Apple, he worked for Big Blue. After he left the long, gray-pinstripe line of upstate New York he became very involved with Apples. It became more than a job. He is now known for many things, including having authored Microsoft Works for the Mac. Don spoke of a subset of Apple users as, Monomaniacal Missionaries.

That made us stop and think. Aside for the fact that written out on paper the phrase looks like a disease, and is certain to send many people to their dictionaries for enlightenment, his positive use of the phrase compelled us to try it on and see if it fit. Setting aside the word monomaniacal for the moment, were we missionaries? You bet. We couldn't begin to count the number of times we have told people of the strengths of the Apple ///, and the benefits of using almost any Apple. A parallel holds with religious missionaries. We have found something that we believe is a good thing, and want others to be able to benefit from it as well. Although we are used to the term missionary being used for religion, we hadn't thought of its broader use. New car owners normally become missionaries (sometimes, in the case of a lemon, missionaries against rather than) for a brand of car. Thus, so many surveys of new owners to get statistics for advertisements. So, at least as far as we are concerned, the word missionary is not a bad fit.

Now, how about the word monomania-cal. Unfortunately our dictionary says that its root is monomania - a mental disorder in which the patient is irrationally locked onto one subject to the exclusion of everything else. Oops, this sounds more like addiction. Wait -don't leave just when it's getting interesting. It may not be as bad as it sounds, and it may apply to more of us than one would think.

First, let's see if can be generally, not clinically, applied in ways that are not terribly negative in their connotations. Then we will come back to see if there is a *monomaniacal* element to our user community. The best example we found was new parents and grandpar-

ents. It is rare to find a new parent or grandparent that doesn't have pictures handy and stories to tell about the new child. If conversation falls to an idle in a social setting, these people will often steer discussion into topics that will foster comments about the child. If they are hesitant to raise the topic, their enthusiasm and often joy, when others lead conversation into the topic will lead to the same result in the long run. Unless it is taken to an extreme, which we suppose would be the clinical use of the

# Our computers were somehow reaching out across the miles to us and calling us back.

word monomaniacal, it is not negative. It is quite human, and healthy, for parents and grandparents to share their joy and experience with others, especially other parents and grandparents.

Let's get back to computers. Do we have a tendency to steer idle conversations into computer topics? Do we enjoy getting together with others that have similar interests? Ask yourself what takes place at the average user group meeting or better yet, a convention of Apple users? Don Williams was correct in this view, we are monomaniacal, but hopefully not in a clinical sense. We have found our Apples to be an important part of our world at this time and place. Most of us do not let computers dominate our lives, but we do have many times when our thoughts are filled with Apples. We are willing to tell anyone who will listen about our computers. If that makes us monomaniacal missionaries, that is just fine with us.

This is far from being an unrecognized condition. In much the manner of the big auto companies, Apple Computer

### Do we have a tendency to steer idle conversations into computer topics?

recognizes and effectively uses this natural human condition. The company uses the zeal of its customers to promote new customers. One obvious example is the commercial that has the viewer looking over the shoulders of two executives as they watch people (pronounced Apple missionaries,) carrying their Macs to work. Apple has always recognized and counted heavily on word from the converted to help sell its products. This stems in part from the roots of Apple, and the Homebrew Computer Club experience.

Recently Jean Louis Gassee referred to desktop publishing as a *Trojan niche*, alluding to Homer's epic poem about the Trojan horse and the fall of Troy. In Gassee's meaning, desktop publishing served to get a handful of Apple Computer's missionaries into the fortress of the Fortune 500. Here they did

what all missionaries do - began converting the natives to Macintosh believers

What does all this have to do with us missing our computers when we were on vacation? A lot. Like wristwatches, and for some people, televisions, our computers have become part of our every day lives. We'll leave the *why* for another column, but the *what* is fairly obvious to us now that we've looked at it. For other missionaries out there, welcome to the club. We always knew that we had a lot in common with each other, now we have a name for it.

-///-///-

## Apple /// User Groups

	Apple	OSCI GIO	aps		
State	Name of Group	Address	City	Zip	Phone
or Country					/a./a./aa
California	Sacramento Apple /// User Group Orange County Apple /// User Group	1433 Elsdon Circle 22501 Eloise Avenue	Carmichael El Toro	95608 92630	(916)482-6660
	LA-So. Bay Apple /// User Group	P.O. Box 432	Redondo Beach	90277	(213)316-7738
0	Apple /// Users of Northern Calif. International AppleCore Apple /// SIG Apple /// rs Unanimous	220 Redwood Highway #184 908 George St. 732 Timor Court	Mill Valley Santa Clara San Jose	94941 95054 95127	(408)727-7652
Canada Colorado Connecticut	Apple B.C. Computer Society Apple /// SIG The Astronic Club (Ontario) Colorado Apple /// User Group Apple /// Society of South Conn.	P.O. Box 80569 1453 Highbush Trail P.O. Box 3155 34 Burr School Road	Burbaby, BC Pickering,Ont. Englewood Westport	V5H3X9 L1V1N6 80112 06880	(203) 226-4198
Florida Georgia Illinois Kansas Maine	Sarasota Apple /// User Group c/o Computer Center Atlanta /// Society TAU c/o Lavona Rann Kansas City Apple Users Group So. Maine Apple Users Group	909 S. Tamiami Trail 385 Saddle Lake Road 1113 Wheaton Oaks Drive 5533 Granada Casco St.	Nokomis Roswell Wheaton Roeland Park Freeport	33555 30076 60187 66205 04033	(813) 484-0421 (404) 992-3130 (312) 665-6319 (913) 262-3355 (207) 865-4761 Exten. 2249
Maryland Minnesota	Apple /// SIG Chairman Washington Apple Pi Minnesota Apple Corps User Group	8227 Woodmont Ave. #201 P.O. Box 796	Bethesda Hopkins	20814 55343	(301) 654-8060
New Jersey No. Carolina Ohio Oregon Overseas	North Jersey Apple /// Users Group c/o Roger T. Richardson North Carolina Apple /// User Group Cincinnati Apple /// User Group Apple Dayton - Apple /// SIG Oregon Apple /// Users Apple /// Users Belgium/Netherlands	P.O. Box 251 2609 North Duke St: #103 5242 Horizonvue Drive P.O. Box 1666 1001 S. W. 5th Ave.#2000	Allamuchy Durham Cincinnati Fairborn Portland	07820 27704 45239 45324 97204	(201) 852-7710 (513) 542-7146 (513) 879-5895 (503) 645-6789
	c/o R. Van der Straeten, Vestinglaan 492580 Apple User Group Europe e.V.	Sint-katel ljne-Waver Box 11 01 69 D-4200	Belgium	(015) 20	5328
		Oberhausen 11	W. Germany	0049-61	95-73917
	Apple /// User Group Belgium/Netherlands c/o J. Woreshofer Le Club Apple	Ganzerikweerd 22 NI-6229 TG Maastrict 43 Avenue,	Netherlands	(043)61	1704
Texas	Apple /// User Group c/o Canberra Accounting Services Apple Corps of Dallas	de la Grande-Armee P.O. Box 42	Paris, <b>France</b> Duffy A.C.T. <b>Australia</b>	75116 2611	
lexas	Apple W// SIG River City Apple Corps /// SIG Houston Area Apple Users Group	P.O. Box 5537 P.O. Box 13349	Richardson Austin	75080 78711	(512) 454-9962 (713) 480-5690
Virginia	(Apple /// Division) Charlotteville Apple /// User Group Greater Tidewater	P.O. Box 610150 216 Turkey Ridge Road	Houston Charlotteville	77063 22901	or 974-5153 (804) 642-5655 (804) 642-5655
	Apple /// User Group Apple THREE Group International	Route 2, Box 216	Hayes	23072	898-3500#2671
	c/o Joseph Dobrowolski If you wish to meet other Apple /// owners	P.O. Box 913 s and users and exchange ideas,	Langley, AFB contact one of the u	23665 ser groups	(804) 865-7520 s listed above.



### **AppleWriter**

I use an Apple /// computer with Quick-File floppy and AppleWriter /// programs. The copyright on my disk is dated 1981-1982, Paul Lutus. It also says 1981-82, Apple Computer. I would like to get a complete manual for using this AppleWriter program. I only have the first chapter of the existing manual. Of course, this is inadequate for all procedures.

Please let me know if you still have such a manual. I realize that this one is rather old but I would appreciate it if one could be obtained.

Arthaya Finley, Cincinnati, Ohio

We sell the AppleWriter program that you mentioned. The cost is \$99 plus \$3 s/h. However, we do not sell any computer manuals separately from their respective programs. All of our software is new and in its original packaging.

Sometimes we receive used software and manuals from people selling their systems. These are marked down drastically and they do not last long on our shelves. Everything we sell is listed in our catalogs. I have enclosed our latest catalog and have put your company on our mailing list.

Everything we sell is covered by warranty and we provide service and customer support during the 90 day warranty period. There are no returns on software.

### Dead ///?

I used to have ON THREE magazine at my old address in New York and since then, I have moved to New Jersey. My son has recently sent me some mail from you and I have some questions. I am particularly interested in your 512K memory upgrade and its price. Also I would like to know if my /// can be upgraded to a ///e with a 65C02 chip and whatever else. I am tired of my Apple /// collecting dust but I am going to get an Amiga 2000 soon. I have a little bit of software for my /// and will never completely leave it.

Ellison Brown, Elizabeth, NJ

Your Apple ||| is not dead yet. I am sure you meant to say upgrading to an Apple ||e instead of |||e. There was a board made that could be installed called a Titan ||| + ||e. The company, Titan Technologies, who made them went into chapter 11 and I believe they are still in business. We did sell their boards at one time but we do not anymore.

You can purchase a 65C02 microprocessor chip for \$14.95 and also a 65C802 chip for \$90. Both of these chips reduce the power requirements of the system and help your computer run cooler and somewhat faster. The speed up is not a great deal so you won't see any appreciable difference. Our 512K memory upgrade is currently priced at \$354 plus \$10 s/h. However, the price is subject to change due to the price hike on computer chips. We are advising all

who are considering purchasing the upgrade to call the (805) number before ordering for the correct price.

### Software information

Please send me information on the types of software and/or hardware you offer for use with the Apple /// computer. I am currently using /// E-Z Pieces, but am interested in knowing what else is available and how easily I could convert to another program.

I am particularly interested in the following merchandise:

\*that would allow me to merge a data base mailing list with a word processor document for mass mailings;

\*that would increase the amount of desktop memory which I am able to work. I presently am able to work with approximately 183K on my desktop.;

\*that would allow me to set up some sort of phase memory for often used phrases, names, etc.;

\*that would allow for some type of "spell checking."

I am also interested in surge-protection devices, spooling devices and any type of "printer-enhancers" that would enable me to print using boldface and other printing options.

Jo Muller, Memphis, Tenn.

ON THREE February, 1988 21

Haba Merge is a program that will merge your existing /// E-Z Pieces files into form letters. We sell it for \$98 plus \$5 s/h. Another program that has these features is StemWriter. We sell it for \$99 plus \$7 s/h.

The only way to increase your desktop memory space is to purchase a memory expansion upgrade. The cost to upgrade to 512K memory is \$354 plus \$10 s/h. The final desktop space is 414K with /// E-Z Pieces loaded.

The Desktop Manager and its accessory module, the Macro Manager, will allow you to make up macros, which define keystrokes, for any application. It would work out great with your mass mailings. For instance, let's say you have several states that you send the mailings to. Just use the Macro Manager to define the name of each state and with the touch of a few keys, instead of many, the name of the state you need

appears on the screen.

There is a spelling checker under development for both the StemWriter and /// E-Z Pieces programs.

Surge protection devices can be bought anywhere. We can get a printer buffer device that will hook up between your printer and computer. It will take your data and send it to the printer as fast as the printer can handle it.

Your /// E-Z Pieces program has bold face capability as well as many other printing options. Just press OPEN-APPLE O to see the options menu. It sounds as though you need to read your manual more thoroughly to use /// E-Z Pieces to its maximum capability.

### Thanks Bob!

I wish to thank Bob Consorti for his endless and tireless support of us /// owners. I want to say that if it had not been for him and his staff I would still

hate the Apple Company with a passion, but with his support I feel as though I have been able to overcome this bad feeling and replace it with a feeling of much dedication and knowledge of the computer age. Thank you Mr.Consorti and as a charter member of ON THREE I am indebted to you and your staff for their much needed support.

Larry Snow, Moorpark, CA

Thank you for all of the kind words. People like yourself have made ON THREE happen! With your continued support of our products, we are able to continue the magazine and the other services we provide. More importantly, people who share their knowledge, as you did in last month's issue, are one of the biggest assets to the company. We hope to continue to serve you both in the Apple ||| and Apple IIGS market.

-///-///-

# /// E-Z Pieces & StemWriter Spelling Checker Available Today!

When we asked people what new software that they would like to see for their Apple /// some time ago, the overwhelming favorite was a spelling checker for the popular /// E-Z Pieces. Well, it's ready!

StemSpeller /// is now available from the folks down under. Compatible with standard ASCII files, Pascal Text files, StemWriter files and most importantly /// E-Z Pieces files, this fast and easy to use spelling checker will knock your socks off with its speed and versatility.

It comes complete with a 60,000+ word main dictionary and the ability to create auxiliary dictionaries of words that you commonly use.

StemSpeller is 100% assembly language for speed and comes as a standard interpreter that can be run by itself or loaded and run under Selector and Catalyst.

As with all ON THREE products, it isn't copy-protected and comes with our full product support and limited warranty.

StemSpeller /// is available today for only \$69.95 plus \$5 for shipping and handling. Since over one thousand people asked us for this product we expect to have a hard time keeping them on the shelf. Be the first on your block (or city) to be able to spell check your /// E-Z Pieces files. Order StemSpeller /// today!

If you requested the /// E-Z Pieces Spelling Checker, we're counting on your order today!

- Δ Compatible with /// E-Z Pieces Word Processing files, StemWriter files, regular ASCII files and Pascal Text files.
- Δ 60,000+ word main dictionary with auxilliary dictionaries available.

22 February, 1988 ON THREE

### HOW TO KEEP FIT WHILE WORKING AT YOUR APPLE ///

by David Greenberg

The normal trials and tribulations of getting your Apple ///, (or any other small business computer), up and running can keep you and everyone around you in an emotional frenzy.

Software that you can't understand, products that are no longer supported, printouts that didn't print, dealers that won't help and bits that don't byte are just a few of the struggles that you've faced in getting your system up and running. Even with all the help offered by ON THREE, the bottom line is still that it's up to you to make your Apple /// do what you want it to.

But the stress of getting your Apple /// to work is minimal compared to the stress of operating it, day in and day out.

And while the physical or emotional stress of screen glare and lack of body movement won't go away, there are ways to keep yourself and your people more productive, more relaxed and healthier while working on the Apple ///.

# The Desktop Stress Routine For Increased Productivity and Efficiency

Although chances are that a full scale health facility may be impractical for your company, a full scale isometric fitness plan isn't.

Take a close look at these techniques that you can implement right at your Apple /// for peak productivity and efficiency.

## 1. Start with a "5X2" Routine.

By the time your body starts sending signals of physical or emotional



stress, you may already be stretching beyond an allowable tolerance level.

Therefore if anyone in your office spends more than two hours per day at the Apple /// or in any sedentary position, you should require five minute exercise breaks every two hours.

By using a combination of the following exercises, you can nearly eliminate the stress and strain that build up during a "terminal tournament."

As a note of caution, however, anyone with existing back pain, injuries or sensitivity to exercise should consult their physician before attempting any exercise routine, including those described here.

### 2. Don't Smoke

Anyone working at a computer should not smoke since it simply accelerates tension, increases heartbeat, and aggravates the stress level already caused by glare, eye strain, heavy concentration and keyboard coordination. In effect you've added insult to injury.

S moking will also aggravate the normal stress and tension of other operators.

### 3. Sit Straight

You and your fellow Apple ///
operators need the right kind of chair
and the right kind of posture. When
you are at your Apple ///, your back

should be straight, with feet flat on the floor (or slightly elevated with a small foot stand). Your legs should never have to stretch to reach the floor from a seat that is too high.

If your knees cannot be at the same level as, or slightly higher than your hips, the chair or keyboard *must* be lowered. Otherwise, you could be visiting a neurosurgeon in a matter of 12-18 months.

### 4. Breathe Deeply

Computer operators tend to restrict their breathing and eyeblinking while increasing body tension and eyestrain at the terminal. This is normal with any high degree of concentration and detail work.

Therefore, every 15-20 minutes you should take several deep breaths, through your nose, and exhale through your mouth. This will relieve tension while increasing your oxygen intake.

### 5. Exercise Your Eyes

To strengthen eye coordinaton and relieve eye strain. face forward, keeping your back straight.

Tilt your head to the right, in line with your right shoulder, keeping your face forward.

Now, without moving your head at all, move your eyes up to the ceiling as far as you can look; then to the right side of your head; and now to the left.

Repeat this exercise with your head tilted to the left and again face forward. Repeat this entire exercise 5 times while breathing deeply.



ON THREE February, 1988

## 6. Give Your Upper Back An Isometric Massage

With your hands on your shoulders, move your elbows toward one another in front of you. Now pull your elbows and shoulders down, and rock them back and forth in a circular motion (as though you were drawing a circle with your elbows). Repeat 10 times.

Take a deep breath and slowly breathe out through your mouth, while letting your shoulders down and stomach out. At the same time, let your head fall forward toward your chest. Repeat 5 times.

Extend your arms in front of you, with your palms forward as though you were going to push against a wall. With your arms stretched out, pull your fingers and hands back to create a slight tension.

Now move both arms together to the right, without moving the rest of your body, then to the left, creating a twisting motion on your mid-back. Repeat 3 times to each side.

Finally, while you're standing straight, cross your hands behind your lower back. Let your head fall forward. Now bend the upper body forward until you feel the muscles start to pull in the back of your legs. Repeat 3-5 times.


### Anti-Static Eating Habits

The right exercise is one way to keep fit while working at your Apple ///; the right eating habits are another.

Since stress and tension drain our bodies of valuable nutrients, it's wise to keep a steady diet of foods that are high in potassium, calcium and protein.

A good breakfast is essential for anyone who plans to spend the morning at their Apple ///.

For lunch, stick with fish, chicken or very lean meats. Salads are especially good, as are fresh fruits



and dairy products.

Instead of coffee, tea and caffeine loaded carbonated beverages, drink bottled water or fruit juices between meals.

And by the way, eating lunch at your Apple /// is a definite "no-no," no matter how fast the "rush project" has to be finished. Even if you only spend 10 minutes at lunch, get away from your computer. Concentrate on your food and relaxing your body. No matter how much work you must finish, get away from it, even for a few minutes!

### The Right Environment

The right place, the right environment, and the right lights play a big part in getting the most out of your Apple /// computer.

ON THREE is here to help you relieve stress by presenting you with the easiest to use software and the most advanced Apple /// Computer products ever developed.

Are you stressed out because you've lost the one file that you just can't afford to lose? No problem, just let Lazarus /// File Restoration Disk restore your file, it's completely menu driven and works in just seconds!

Feeling tension because you are using VisaCalc, Advanced VisaCalc or AppleWriter /// and can't make a back-up copy in case yours crashes? No problem! Just let our Uncopyprotect Driver make you a copy.

Frustated using PFS and PFS Report while running under Selector /// or Catalyst and having to put your original PFS disk in drive one and hoping it won't crash? No problem. Just order ON THREE's new PFS Hard Disk Version.

Stressed because you wish your Apple /// had features like the Mac? Don't worry! It does, and is even more sophisticated! Just get The Desktop Manager and The Desktop Manager Accessories and you'll be thrilled with what your Apple /// can do!

If you need support with any product, help is just a phone call away. If your Apple /// acts up, don't get stressed and don't get depressed, just call the experts at ON THREE and all of your troubles will vanish! At ON THREE helping you and your people to work at your Apple ///'s happily. productively and stress free is our main goal!





# Phase III Report

by Richard and Lavona Rann

What is the future of the ///?

For years Apple /// owners have been talking about getting together to share what they know about their computer. It finally happened as part of the Phase III Conference and Exhibition. Apple ///'rs gathered from all parts of the country as well as several from places as far flung as Germany, South Africa, and Panama. At the top of the list of attendees were the best known names in the industry. Among these were Bob Consorti from ON THREE, Ed Gooding operator of the Three's Company Bulletin Board, Bob Cook from SUN REMARKETING, Dr. Mel Astrahan known for his work in Apple /// graphics, Taylor Pohlman of SoftTalk and Business Basic fame, and Rob Turner who works on operating systems for Apple. This group was bolstered by dozens of people whose programs appear in Apple /// PD libraries and whose names appear on articles in newsletters and magazines.

As hard as these people worked at the seminars and presentations, they partied too. From the Keynote speech and reception of Friday to the banquet on Saturday night and the closing on Sunday afternoon, the three days were a nonstop whirl of Apple talk. The formal and the informal blended together in a perfect mix of intellectual and social activities. It allowed many ///'rs a chance to meet and make friends with the people they knew only from articles. on-line comments, or by phone. Bob Cook said that it was worth the trip just to see the customers he'd been serving over the past few years.

Phase III was fortunate to have several of the hottest people in the industry.

Don Williams was a last minute replacement for Bob Lissner who was forced to cancel. Don was a long time IBM marketing employee when he left to go with the newly formed Apple. At the conference he wore a golden Apple lapel pin with five diamonds that commemorate five years with Apple. Currently Don's an Apple developer; his company is responsible for Works for the Mac published by MicroSoft. Among his other accomplishments is a close friendship by Bob Lissner that included important help developing /// E-Z Pieces. Don loved to talk about the early days at Apple, and kept the gathering enthralled for over an hour. With Don was Apple's current Man of the Hour, Apple Fellow Bill Atkinson developer of HyperCard. Bill's enthusiasm was infectious and captured the hearts of many ///'rs with his demonstration of HyperCard (at this time, only for the MAC).

The exhibition gave the companies still active in the /// market a place to show their products, and /// owners a chance to take part in hands-on demonstrations before they bought. Along with the Apple /// material, there were several general developers for newer Apple's, and Apple was there with all the newest products and a group of technical people to explain everything from LaserWriters to 5 meg Mac IIs. It was a perfect chance to see the newest of everything.

One of the many purposes of Phase III was to evaluate the future of the Apple ///. To aid in the discussion surveys were made of the /// user in general. These surveys were widely distributed before the conference to get as wide a

representation of the /// community as possible. If you sent yours in from *ON THREE*, or other source, it was counted and included in the following summaries. These helped the seminar participants evaluate just where the Apple /// was and what lay in the future.

Software - It was a surprise to find that each Apple /// owner had a lot of software for their ///'s. The survey shows that most ///'rs own from 11-20 packages of commercial software, with the next two groups, 21-30 and 31-40, together having only slightly more ///'rs than the 11-20 group. What is evident is that the majority of Apple /// owners have purchased a number of products over the years (the average is 22.5). Business Basic was owned by the most people with AppleWriter second followed by Pascal and /// E-Z Pieces. Out of the 124 commercial software packages listed in the survey, everyone had at least one owner response. An amazing diversity for Apple ///. Perhaps even more amazing is that almost every respondent listed /// E-Z Pieces as their most used piece of software getting a positive response from 85 percent of its owners. There is, however, a strong divergence of opinion among Apple /// owners. In the category of Least Used Software. Here, along with Business Graphics and QuickFile, was Business Basic which also rated high among the most used.

It was in the category of what people would like to see for their Apple /// where consensus seemed to break down. Despite a wide variety of answers, a number of people agreed upon some wishes. At the top of the list was

ON THREE February, 1988

He emulation without a card, desktop publishing, and Native code Pascal or C compilers. Of this group only native mode compilers are possible, the other two are financially not feasible because of hardware considerations. While no one knew of anyone attempting to write a native mode compiler it wasn't completely dismissed. Here the consensus is that it is not likely one would be developed because of the programing time involved; most thought a half measure would work, a conversion program that would convert a standard version of a language to native code. This would take considerably less programming time and was seen as a real possibility.

Hardware - In the hardware category reactions were a little different. Most people realized that there would not be a upgrade of the Apple ///. While it would be nice, there is little hope that the hardware itself will be changed. What most people centered on was upgraded peripherals and add-on cards. The two most talked about cards were a SCSI interface card and an AppleTalk card. Here the AppleTalk card has been looked into by several companies considering making them for the IIe. They found that there were too many timing problems that would increase the engineering costs as well as the costs of components of the cards which would price the card beyond what the market would support. Most companies felt that an AppleTalk Card selling at a price close to \$500 would not sell well enough to make back the cost of development. The SCSI card remains a possibility, but not likely. Here the cost of designing one from scratch would be prohibitive. If one were to be made for the IIe that would fit in an Apple /// case it would be a possibility to convert it for /// use and develop the appropriate driver(s).

Unlike software, many of the hardware features available for the IIe are difficult to convert to the /// because of the re-

strictive Apple II routines. In this category are multi-function cards. The Apple /// market is just too small to support that type of engineering. Another hardware casualty is slot extender boxes which are possible for cards requiring a slow interface, but most demands for a slot extender are for cards that require high speed interface. Here again the cost of development would make it impractical to construct.

With other hardware desires there is still some hope. *ON THREE* offers the Unidisk which is an 800K 3.5 inch drive for the Apple ///. It is a great help for backup, and the size that allows data to be read into newer Apple computers. Besides the profile, there is still movement in hard disk interface cards for the /// that would include hard disk models that are larger than 5 meg with tape backup.

There is a future for the /// - The major limiting factor is cost; the Apple /// market will no longer support projects that require high amounts of development dollars. That does not mean that there is no future for the ///, The value of the Apple /// has not been destroyed. The /// has value as long as it can function. As long as it satisfies the needs of the /// owner it is not obsolete. While it is true, it is safe to say that there will never again be a major development project for the ///. Still as Bob Consorti said to the seminar on hardware, "The /// branch is only dead if you want to cut it off." The /// must be kept alive by its users now. If there is software to be written, it will have to be written by people not in the business of writing software for profit. The reality is that there is too little money in sales for the /// to support any development.

It is possible to keep the /// alive for years yet. What is necessary is for the people interested in their /// to come forward in its support. It is up to the /// owners just how long their machines will have a viable life.

Phase III was a great opportunity for the /// owner to make himself heard, but like the /// itself, there just wasn't enough interest to make Phase III a financial success. There were over a hundred Apple /// owners attending, but without the additional Apple II and Macintosh people, Phase III would not have been able to pay its bills. As it was, the rather significant financial investment made by TAU's key officers, will not be even partially returned to them. If there is to be another conference and exhibition that also covers the ///, it will have to have a greater level of attention payed to the non-/// attendence, as well as support from a large number of /// owners. As with the Apple ///, the future of such a gathering is up to the people involved.. If /// owner's want it and will support it, we're sure it can be made to happen.

-///-///-

### Moving?

ON THREE Magazine will reach your new destination at the same time you do, only if you notify us of your new address at least sixty days in advance. The U.S. Post Office will not forward bulk mail. Sorry, we can no longer provide free replacement issues of ON THREE, so if you're moving, please fill in the form below and mail it to ON THREE. You can then be assured of uninterupted service! Thanks for your cooperation.

Name

OLD			
Street			
OLD			
City,	State	a n d	Zip
NEW			
Street			
NEW	,		
City,	State	a n d	Zip
Date Effe	ctive		

# Ask 'Doc'

### written and edited by Dave "Doc" Christenson

Why was there garbage on the screen when replacing the A143 MicroSci drivers when installing TDM? After receiving a fall issue of ON THREE magazine, I saw that version 1.3 of the Desktop Manager was out. So I ordered it along with the Disk Manager and the Macro Manager. However, I think I received version 1.2.

In getting set up with TDM, the A143 MicroSci drivers were replaced (see TDM Manual, page 100), resulting in garbage on the console when utilizing Disk Manager's formatting. I resorted to the old A143 drivers (v. 1.2) and things seemed to be working OK. I called your technical questions number and asked about configuration block byte number and received very courteous service. I also asked about formatting drivers as I had removed my boot disk Catalyst and put them in Catalyst/sos.driver. I was told leaving them in Catalyst was OK. However, I learned that the Disk Manager would not work unless formatting drivers were on my boot disk.

When using Word Juggler, I had trouble getting Closed Apple 7 and 8 to work properly for the dictionary. The Graphics manager won't mount and keeps asking for OPTION G from the Graphics Manager (v. 1.4) disk, but OPTION G is not on the disk.

I read with great interest the letter from Rev. Wagschal some time ago. Perhaps he and I could share /// experiences. I have helped one other pastor get started on the /// and am helping the local Lutheran church at the present time. Rev. Wagschal mentioned purchasing his Apple /// in 1982 and "paying through the nose" I can empathize! I purchased mine in December 1982 and saw the local dealer in Lewiston, ID lock his doors in February 1983. Being a pastor in Idaho, next to a wilderness area, had its isolating moments. I paid another dealer in Missoula, MT \$25 to show me how to install a driver. I learned to set disk drive speeds in Mason City, IA using a fluorescent light. I have since advanced to using II mode and Copy Two +. I poked my nose in every door that had the Apple Logo and asked a lot of questions. Somehow, I stumbled onto ON THREE early in the game and have every issue. ON THREE has supplied my /// well. I bought Lazarus, A143 drive, the Graphics Manager, TDM and the 512K upgrade.

I have just started using TDM and must say that the Macro

Manager is just great! Using PFS File, I set up Macros for city, state and zip codes and was able to make 126 address entries in just over one hour. I must admit to typing 80-90 wpm on a computer though. On my wish list is a module for the TDM that will print spreadsheets sideways. Keep up the good work ON THREE! - Rev. Jared Jenkins, King City, CA

<u>Doc says...</u> Thank you for the nice letter. We here at *ON THREE* really appreciate the support of all our fine customers and we are committed to provide the best possible service to all. To answer your questions:

- 1. Did you check the help screens to see what version you really have? We have been shipping version 1.3 since Sept. 1. If you did receive the wrong version, then simply return it and we will exchange it.
- 2. About your Graphics Manager ///. Did you look for OP-TIONG on the back side of the disk? If so and it's not there, then call for an RMA # and we will take care of it for you.
- 3. About Word Juggler, please reread your TDM manual page 85 and Chapter 7. The problem you describe is explained in the manual.

This information should take care of your problem.

Thank you for letting *ON THREE* be of service to you. Please let me know how I can be of any further help.

Where can I find a driver and manual for Quick 20? I'm writing this letter, concerning a hard disk I recently bought at a local computer swap meet. the hard disk in question is a Quick 20 H.D. (20 mb). It was produced by CMC Computer Systems in Santa Ana, Ca. CMC was bought by CMS in Tustin, Ca.

My problem is that I was told by the person I bought the Quick 20 that it was last used on an Apple /// computer. I'm not what you would call experienced in computers. I have an Apple /// and it's the first computer that I have owned.

Well, I found out that when I got home that the documentation and driver for the Quick 20 was missing. I contacted CMS and

ON THREE February, 1988 27

was told that they no longer made the Quick 20 H.D. So my question is where can I find a driver for the disk and the owner's manual? - Victor Feliciano, Rosemead, CA

<u>Doc says...</u> Thank you for your letter. To answer your question:

The only contact I have is Charles McConathy at CMS Enhancements in Tustin. He has the information you seek.

I hope this information is of help to you. Thank you for letting *ON THREE* be of service to you. Please let us know if I can be of any further help.

### I Love My???

Some time back, Apple had a campaign called "Apple II forever." Our viewpoint, of course, is *Apple ///forever* to create and continue interest in one of the world's finest computers. To this end, we have designed *I Love My Apple ///* t-shirts and sweat shirts. You can help us promote the *///* by ordering now. The t-shirts are only \$11.95 and the sweat shirts are \$18.95 each plus \$3 shipping and handling. Both come in sizes Sm, Med, Lrg and X-lrg. The t-shirts are available in yellow, beige, white and blue, while the color choices in sweat shirts are silver, white, blue and yellow. Order one of each now and demonstrate your support for the Apple ///.

### Will a Mini Scribe hard disk work with ON THREE

software? I have been thinking about upgrading my Apple /// from 256 to 512K and purchasing a hard disk drive for a lot of programs that I would like to buy from ON THREE. However, after shopping around, I have found a computer store that has a 30mb hard disk for \$600 from a marketing firm called Mini Scribe. If I purchase this hard disk, are you able to provide the necessary software that will enable this hard disk to run on my ///? the Sider 20 sounds great, but the price is outrageous when I can buy another hard disk that provides 10mb more at almost half the price.

I am also interested in your advertisement on the \$99 Daisy Wheel Printer. Your advertisement stated that the printer is in B+ condition, but not many details were given. For example, what kind of Daisy Wheel-Diablo, Qume, etc., what kind of ribbon is needed? The price sounds great, but I would like to know a little more about the product before I commit myself.

I am also interested in an external modem. As much as I have heard and read about your Communications Manager, it

Continued page 29

# ARE YOU AT THE END OF YOUR ROPE TRYING TO GET SOMEONE TO SERVICE YOUR APPLE ///?

Well, worry no more! ON THREE is pleased to announce the addition of Dave Christenson to our staff, as Manager of our Technical Service Department. Dave comes to us with many years of Apple /// experience. He trained at Apple, Inc. when the /// was not as yet released. Dave and his staff will be able to diagnose any /// and fix your problem at a reasonable cost.



Our service department is now offering in-house repairs of Apple /// computer systems. The cost is \$50.00 per hour labor, with a minimum service charge of \$50.00 plus parts cost and return shipping of your system. We offer a 48 hour turnaround, (weekends and holidays excluded). All work is warrantied for 90 days. Please feel free to call for further information. As a get aquainted offer, our service department will clean your internal drive and do a complete system testing for only \$50.00 plus parts cost plus \$35.00 shipping. This is a great deal! Drive cleaning is normally \$30.00 alone.

Please call the technical support line listed below for a repair authorization number (RMA) prior to shipping your system. Any package received without an RMA mumber is subject to refusal. We suggest that you package your system in its original packing container (if still available), or another large box with sufficient space to add plenty of protective packing material such as foam or 'peanuts', write your RMA number on the outside of the box, include a cover letter and ship it to us via U.P.S. Blue Label (second day service). If down time is an important factor to you, check with Dave, he may be able to offer Red Label service for an even faster turnaround. RMA's take priority over any other work. Your system must be shipped to this address:

ON THREE, Inc. - Attn: Repair Dept. - 4478 Market Street - Suites 701-702 - - Ventura, CA 93003

28

appears that an Apple /// without one is like a cart without a horse. My question is what kind of external modem is best for the Apple ///? The computer store has informed me that Well Tech produces a respectable 300/1200 baud modem costing about \$150. Is this a good price or should I invest more money for a modem that will provide unlimited communication potential? Or, is there such a thing? What exactly is needed to work with the ///? will any 1200 baud modem suffice as long as one knows how to hook it up to the telephone line or am I missing something?

I would like to have a back up for my Word Juggler and was wondering if I could use Word Juggler files transferred to StemWriter files? What differences exist between Word Juggler and StemWriter? Also, could you tell me if there is some type of spooler that enables the user to continue working on a document while the printer is printing? With Word Juggler, I seem to be at an impasse; while the file is being printed on the hard copy, the edit mode is frozen and no work can be resumed. I would like to continue my work while the printer is in operation. Perhaps there exists a program that lets the user restart the printer when a new page is ready for printing. Does ON THREE sell such a program? Bill Sharp, Blytheville AFB, AR

<u>Doc says....</u>Thank you for your letter. In answer to your questions:

- 1. We are currently selling and supporting Sider 20mb hard disks for the Apple ///. Cost is \$950 plus \$35 s/h. We have no support software for any other hard disks at this time.
- 2. I recommend purchasing Selector /// to be used with whatever hard disk you buy. Cost \$99 plus \$7 s/h.
- 3. I have enclosed a list of the programs Selector /// supports. You can modify the menu as outlined in the manual to include programs not listed. Selector allows practically any program to be added to the menu and it is very simple to use.
- 4. I currently do not know of any program that is any better than the Communications Manager. You really only need this communications program for all your needs.
- 5. ON THREE now sells modems. 1200 baud modems for \$159.95 and 2400 baud modems for \$259.95.
- 6. Both the daisywheel printer and terminus program are used items. The terminus is already sold. The printer is an old large bulky typewriter/computer printer, set up for serial operation. It is sold as-is. It is still available.
- 7. I am not aware of any difference in the file structure

between Word Juggler and StemWriter. No one to my knowledge has tried transferring files as of yet. StemWriter is so new that not many people have had a chance to use it yet.

8. Several spooler drivers already exist. See November 1987 *ON THREE* magazine. I currently use an external serial printer buffer between my computer's RS232 port and my printer and just dump my document to it and continue to use my computer. I use /// E-Z Pieces exclusively. We sell it for \$135 plus \$3.50 s/h. We do not sell an external printer buffer at this time, but there are many available. Any RS232 (serial) buffer will work.

I hope this information is of help to you. Thank you for letting *ON THREE* be of service to you. Please let us know if I can be of any further help.

Do you have the Draw ON /// version I need? I have upgraded directly from 128K to 512K. The only thing I have to do is remove the resistor R58 at location D14 on the main computer board, put solder to joint the two half disk under the removed resistor, process as specified on the instructions that come with the 512K board.

Please send me a list of your software and other products for the Apple ///. My printer is an Epson FX-185 connected to the serial port. Do you have a version of Draw ON /// for that setup? - Gaston Savoie, P. Quebec, Canada

<u>Doc says...</u> Thank you for your letter. Here is the information you requested.

Draw ON /// will work with your Epson printer. Just ask for the Epson version when ordering. There are drivers on the boot disk that will allow it to work with your configuration.

I have enclosed our latest catalog.

Thank you for thinking of *ON THREE* for your computing needs. Please let me know if I can be of any further help.

Will the Communications Manager work with Info-Mate 212A? First, I want to thank *ON THREE* for being there and especially for being there when I needed you.

When my trusty 5 1/2 year old /// collapsed on me in October, there no longer being any apple franchised dealer in my area, and moreover those like Compuerland, who now handle Apple IIe's and Macs, etc. - and everything else - are certainly not Apple-dedicated nor interested in looking at "the obsolete Apple ///," I decided to phone your 805 technical support number.

ON THREE February, 1988

Thank goodness also that I've been subscribing to and enjoying *ON THREE* or I might not have known that this good service is available.

I was promptly connected with someone who reassured me that my /// was most probably restorable. Fortunately, also, I had been for some time considering upgrading from 256K to 512K. Because of your policy to achieve whenever possible a 48 hour turnaround, I soon had my machine back in *beautiful working order*, truly better than new, with expanded memory and I think faster response time.

Many thanks to ON THREE for your fine magazine and your fine service.

Please convey this to all who had a hand in restoring my Apple /// and getting it back safely to me in the shortest possible time as well as for the personal advice and consolation during my phone calls.

I do not yet own either Draw ON /// or the Graphics Manager ///, although I am interested in trying some graphics, especially in the realm of computer assisted design. Are these drafting programs that you offer the original versions or the updated? That is to say, if I were to buy either or both, would I also have to buy the offered update separately to have the latest edition?

And since I have a NEC SpinWriter, must I first decide on what dot matrix printer to acquire before ordering either of these programs?

And finally, in the interest, ultimately, of having my graphics, "mouse-assisted" to use the Apple //e mouse and interface card, is it necessary to separately emulate Apple // as well? Or does the interface card take care of rendering the //e mouse compatible with the Apple // without separate Apple // emulation?

Will the Communications Manager work with my Info-Mate 212A? My software is Easyterm /// by Sun Data, and despite its name, I have not found it easy to use. - *Robert Oertley*, *M.D.*, *Sunriver*, *OR* 

<u>Doc says</u>... Thank you for your letter. It is nice to know that we are appreciated for our efforts. Here is the information you requested.

To answer your questions:

1. Draw ON /// and the Graphics Manager are the latest versions. We allow people to update their programs to a different printer configuration if they buy another printer so they will not have to buy the program again.

- 2. You need to decide which printer you need to buy before ordering these two programs. I suggest an Epson printer FX, MX or RX series. You will need an Apple UPIC interface card and cable. We sell both for \$99 + \$5 s/h.
- 3. The mouse works with Draw ON no other modification is necessary. It is not necessary to go into // mode to use it.
- 4. The Communications Manager should work just fine with this modem.

Technical Support Line 1-805-644-3514

Hours: M-Th 9-12 & 1-5; Fri. 9-12 only. Times are Pacific Standard Zone.

We at *ON THREE* are committed to providing the best products and services to our valued Apple /// customers. Thank you for thinking of *ON THREE* for your computer needs. Please let us know if I can be of further help.

-///-///-

# De - Classifieds

Want to Buy: Real Estate Property Management program for the Apple ///. Looking for Property Management Real Estate Analysis by Century Software or similiar program Call (815) 229-6073.

For Sale: Apple Graphics Tablet Model #A2M0029, with stylus, card and manual, in original carton, new condition, used very little. Best offer. Call Coville Woodburn (603) 863-5590.

For Sale: Apple ///, 256K with monitor. Extra external disk drive, printer card. \$600 plus shipping. Larry B. Kamins (619) 340-4543 Days. (619) 568-6520 Evenings

Classified Rates: \$1 per word, \$25 minimum. Copy must arrive 60 days prior to cover date, e.g., January 1 for March issue. Subscriber Discount: 50 cents per word. \$12.50 minimum. Please send your ad copy with your payment to:

ON THREE De Classifieds P.O. Box 3825 Ventura, CA 93006

### StemWriter /// (continued from page 15)

Unfortunately, printer configuration is one of few rough spots in the entire package. First of all, one must add the appropriate device driver(s) to the StemWriter SOS.DRIVER file using SCP. The program supports up to four printers simultaneously and comes configured for two parallel printers and two serial printers. Please note that serial printers must be driven by the two-way protocol .RS232 driver. The output-only .PRINTER driver is not usable. Once the proper drivers are in place, you must establish a logical connection between device driver and printer capabilities using the Stem-Writer Utilities Disk. In stark contrast to StemWriter itself, the Utilities Disk printer configuration programs are not particularly easy to use and will probably drive novice ///er's to the very brink. Printer capabilities are defined via the entry of HEX codes mined from the fine print of your printer's technical reference manual. As if that isn't enough, some HEX codes must be derived from your calculations of the sums of the ON or OFF state of various BIT switches representing various printer features!

To be fair, of course, I must point out that StemWriter is shipped with 12 prewritten printer configurations, including configurations for the most commonly-used /// printers: Imagewriter/ Apple DMP, Epson MX, Epson FX, Qume Sprint 5/Apple LQP, Brother HR15, and Diablo 620/630. Also, let's be honest: StemWriter offers a degree of text formatting power and sophistication unequalled by any other program; there is no reasonable alternative to HEX code entry which would still provide StemWriter full access to all that your printer has to offer. Having been disappointed by far too many programs which refused to acknowledge the proportional printing capabilities of my printers, I found StemWriter refreshing. While printer configuration is unnecessarily unpleasant, it only has to be done *once* — and *ON THREE*'s outstanding technical support and the supplied printer configurations adequately recompense the otherwise terrible configuration program.

Next month: We will discuss the performance of the program, the documentation and will summarize both the good and badpoints of this relatively new program.

-///-///-

# ON THREE. The Apple /// Experts!

# StemWriter /// \$99 plus \$7 s/h

Have you been waiting for a word processor that does it all? Enough waiting, try the latest word processor - StemWriter ///. This program, available through ON THREE, can help you! It seems to be just what the doctor ordered for writers, office managers, desktop publishers, secretaries and anyone else who needs a sophisicated word processor.

### Only 128K Apple /// required

- \*Design your very own form template
- \*Make your own headlines
- \*Utilize on-screen bold text and underlining
- \*Make sharp, attractive footnotes
- \*Adjust your column width up to 240 characters wide
- \*Utilize on-screen overstrike
- \*Date-stamp your documents
- \*Count your words, sentences
- \*Make your own labels
- \*Personalize your form letters

With this latest *ON THREE* product, modes are almost discarded entirely. Forget the "insert mode" and the "delete mode" routine. You can also discard all of your possible questions about printers as StemWriter files are standardized and may be printed on any printer without alteration. Just zip into the printer control code table. For those people who haven't been satisfied with other word processors, here are some comforting words about

StemWriter's capabilities:

\*Utilizes a desktop just like /// E-Z Pieces, except it can store up to 8 documents in the computer's memory.

- \*Gives users four levels of superscripts and subscripts to choose from. It is very easy to make a character a superscript or subscript. Right before your eyes on the screen, you'll see the difference.
- \*Utilizes the four arrow keys to "see and point."
- \*Predefined numerical keypad makes loading, saving and other tasks simple! If you don't like the definitions, StemWriter will allow you to change them!
- \*File management, sorting/selecting segment records, formatting a volume, creating a vanilla file and other important tasks can be performed from within the StemWriter Utilities program. Save valuable time using this program.

\*Allows you to view two files simultaneously.

ON THREE February, 1988 31

## **ORDER TOLL FREE!**

U.S.A. (800) 443-8877 California only (800) 331-1418 Or write: ON THREE 4478 Market Street, Suites 701-702, Ventura, CA 93003 USA

We accept personal or company checks, money orders, VISA, Master Card, American Express, C.O.D. and purchase orders. Add 3% sur-charge to American Express and \$3.00 for C.O.D.s (to businesses only). Purchase orders accepted after credit approval only. CA residents add 6% sales tax. Shipping charges listed are within the U.S.A.. Overseas customers may pay by international money order, a check drawn on a U.S. Bank or any of the credit cards listed above. Please check with us for foreign shipping rates and mode of transport. Items returned without a prior authorizaton (RMA#) will be returned to sender at senders expense. Returned items subject to a 15% restocking fee. Because software is copyable no software returns can be accepted. Prices subject to change without notice. Not responsible fo typographical errors.

ON THREE, Inc. P.O. Box 3825 Ventura, CA 93003





Customer Service 805-644-3514



### ORDER FORM

QUANTITY	DESCRIPTION		EACH	TOTAL	SHIPPING
		· · · · · · · · · · · · · · · · · · ·			
				,	
		NIDW (ID	1111 70741		
NAME		INDIVID	UAL TOTALS	·	
COMPANY			SALES TAX	<	
ADDRESS		GRA	ND TOTAL	-	
CITY	ST ZIP	Check	/isa ☐ Mast	er Card	
PHONE		□ C.O.D. □ A	American Exp	ress	
	EXP. DATE	Amount Enclos	sed		

# TrackBall /// - A Low Cost Alternative To The Mouse

One of the other things that people want for their Apple ///'s is a low cost alternative to the Apple Mouse. The TrackBall /// fits the bill!

If you're using Draw ON /// or other graphics packages for your Apple /// you may be holding off on ordering a mouse because of the price. If so, wait no longer, TrackBall /// is here.

The TrackBall /// is compatible with most major graphics applications on the ///. It comes with a replacement .MOUSE driver that you can add to Draw

ON and other popular programs.

The TrackBall is like an inverted mouse. Instead of pushing and pulling the mouse around your desk (if you have the room), the TrackBall unit remains stationary while you roll the little ball back and forth.

TrackBall /// comes with two buttons, instead of the single one on an Apple mouse. The second button can be used to adjust the sensitivity of the TrackBall on the fly. No need to change drivers, just press the second button and the sensitivity of the TrackBall changes according to your wishes.

The TrackBall /// comes complete with the trackball, interface card, the driver disk and full documentation on installing the interface card and using the trackball. Best yet, it's priced at only \$89.95 plus \$6 for shipping and handling.

Order the TrackBall /// today!

\* The TrackBall does not generate interrupts so it will not work as cursor keys in The Desktop Manager, nor will it work with The Graphics Manager.

# Great 1200 & 2400 Baud Modems For The Apple ///

When we went searching for low cost yet powerful products for the Apple ///, the SmartLink modems we found were perfect. Completely Hayes compatible, we're offering these great modems at great prices!

The SmartLink modems are compatible with all communications packages on the ///. Our own Communications Manager, Access ///, Terminus and others all work just fine with the SmartLink.

They feature full auto-answer, auto-dial and a rug-

ged aluminum case with power cord.

The SmartLink 1200 and 2400 Baud modems come complete with modem and instruction guide. The SmartLink 1200 costs \$159.95 and the SmartLink 2400 is only \$259.95. Please add \$10 for shipping and handling.

### Special Offer!!!

Order any SmartLink modem and get a Communications Manager for \$10 off our regular low price! Order the SmartLink 1200 with the Communications Manager for only \$199.90 plus \$12 for shipping and handling. If you want faster telecommunicating, order the SmartLink 2400 with the Communications Manager for only \$299.90 plus \$12 for shipping and handling.

Order one of our fine SmartLink modems and get started in the wonderful world of telecommunications today!

## ON THREE - Your Apple /// Experts

## Looking For An Even Better Hard Disk Drive? Try the New Sider 20

One of the advantages of a hard disk is that you can store virtually ALL of your programs and data files on it, greatly reducing the time it takes to do things. If you have a Titan ///+IIe board you probably bought it for the same reason. There are programs on the //e that make it easier for you to do your work. If you want a hard disk for your Apple ///, the choice has been very limited if you want it to work in the Titan ///+IIe emulation mode.

The new Sider 20 from ON THREE expands your options. The new Sider 20 now works perfectly in the Titan ///+IIe (and regular Apple II) emulation mode. This means that you can store your files on the hard disk in the regular Apple /// mode, then switch to the Apple II emulation mode and access those same files with all of your

Apple II and //e programs.

The new Sider 20 comes complete with documentation, interface card, Apple /// driver disk and all necessary cabling. The new Sider 20 even supports Apple II DOS, Pascal and CP/M partitions through it's powerful installation utility. The new Apple /// Sider 20 drivers automatically recognizes these partitions and allows you full access to the two SOS partitions in Apple /// mode.

The new Sider 20 is a great great hard drive. The best part is the price. For only \$949 plus \$35 for shipping and handling you'll get this great 20 MegaByte hard drive with everything you'll need to get up and running on

your Apple /// - even if you're using it as an Apple II!

Special BONUS OFFER. Order today and get a free Selector /// program switching utility for the Sider 20. If you have a hard disk you can't be without Selector, if you have a /// you can't be without this powerful hard disk. Remember, Siders are *much* faster than the old ProFile!

BULK RATE U.S. POSTAGE PAID Permit No. 90 Ventura, CA

\$5

## ON THREE MAGAZINE

\$5

ON THREE subscribers may deduct \$5 off their next ON THREE software purchase of \$25 or more. Limit one coupon per subscriber. This offer is valid only on mail orders and can not be used in conjunction with any other discounted sale items. A oopy of this page showing this coupon and your address label must accompany your order. Offer expires Feb. 29, 1988

\$5

### ON THREE MAGAZINE

\$5

# Super Disk Sweetheart Special!

#### Disk No. 1 contains:

\*Printer Setup - Allows you to send complex control codes to your printer via easy to use menus.

\*TypeWriter - Turns your Apple /// into an intelligent typewriter.

\*Labeler - Prints labels you define, one at a time or even multiple copies.

\*New Desktop Setup - Allows better control over the ClipBoard.

\*Make Subdirectory - The one we forgot in the Disk Manager.

\*Screen Dump - Prints a copy of your current text screen at any time.

\*Menu Manager - gives the Desktop Manager's main menu submenus, so you can have an infinite number of accessories on your trusty old Apple ///.

Priced separately, they would cost over \$250.

For Subscribers Only!





They Belong Together!

Disk No. 2 contains:

\*Show Time - Now you don't have to go back to System Utilities to change the time or date. Plus, there is an elapsed timer included in this module!

\*Change File Type - This module allows you to change the file type in the disk directory.

\*Change Font - You can now change screen fonts while using TDM.

\*File View - Ever wanted to view another file within a file? This module lets you do just that

\*File Print - Besides viewing a file within a file, you can print it, too.

\*Print Screen - Just like Screen Dump, but better! You can opt to Print Screen, Form Feed Printer or Line Feed Printer.

The disk also contains Reload & Exit, PKASO U commands and the Warning Module.

Only \$49.95

plus \$5 s/h (Reg. \$64.90+\$6 s/h)

Buy both TDM Accessories, Super Disk No. 1 and Super Disk No. 2, and you will save \$15. Order now! The Sweetheart Special ends Feb. 29, 1988".